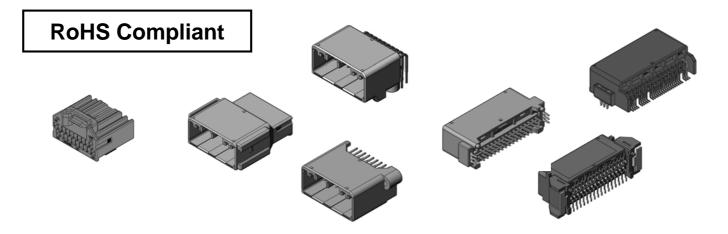


Compact Automotive Connector with 0.64mm Size Terminal CONNECTOR

MX34 Series

MB-0360-1 Jul.2020



The MX34 series is a non-waterproof connector with a 0.64 mm size terminal that meets various requirements for automotive applications, and has been adopted for many automotive ECU applications. Since its development, a lineup for MX34 Series has been enhanced with a wide variety of variations.

Applicable Market

General purpose automotive electrical control units (ECU), battery system components for electric vehicles (EV), and Battery Management System applications (BMS)

Features

- ·Non-waterproof connector with 0.64mm size terminals
- · Durable socket terminal that uses a 2-layer spring structure for contact area
- ·Retainer that detects incomplete insertion of terminals during harness work
- · Bridge structure on the lock spring supports external load
- Variations for pin side is available for inline connection, and SMT or DIP mounting type for vertical and horizontal connection to board
- · USCAR2 tested

General Specifications

Number of Contacts	3~40 position (please refer to next page for details)	Rated Current	3A
Contact Resistance	5mΩ max. (initial)	Insulation Resistance	100MΩ min.
	10mΩ max. (posttest)	Mating Cycles	50 times
Dielectric Withstanding Voltage	AC 1000V r.m.s for 1 minute	Operating Temperature	-40 ~+85

Ordering Information

MX34 0 03 S F *(~)

Series

Connector Type

0: Standard

E: 8 position in different array

Q: Reflow DIP Type

R: SMT Type

Number of Contacts: **03 ~ 40 positions**

Modification Code*: Please refer to Page 5 onwards

for further details

Plating Specification F: Sn plating

Connection Type

<u>Cable connection</u> **S**: Socket side, **P**: Pin side

Board connection (for pin side only)

Angle Ni DID H. CMT

Angle) N: DIP, H: SMT

Straight) U: Flow DIP, T: Reflow DIP, V: SMT

Product List and Mating Combinations

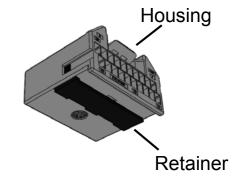
Z	Socket Side		Pin Side						
Number o				Board connection					
of Contacts	Cable connection		connection	Angle Flow DIP	Angle SMT	Straight Flow DIP	Straight Reflow DIP	Straight SMT	
3	MX34003SF1			MX34003NF1 MX34003NF3	MX34R03HF4T				
5	MX34005SF1			MX34005NF1 MX34005NF3	MX34R05HF4T	MX34005UF1			
7	MX34007SF1		(Note 1)	MX34007NF1	MX34R07HF4T	MX34007UF1			
'	MX34007SF4					MX34007UF4			
	MX34008SF4				MX34R08HF4T				
8	MX34E08SF1			MX34E08NF1 MX34E08NF3					
12	MX34012SF1		MX34012PF1	MX34012NF1 MX34012NF3	MX34R12HF4T	MX34012UF1 MX34012UF3		MX34R12VF1	
	MX34012SF4		_	MX34012NF4	MX34R12HF8T	MX34012UF4			
	MX34016SF1	MX34016PF1	MX34016NF1	—— MY24D16HE4T	MX34016UF1				
16			MX34016NF3		MX34016UF3				
00	140/0400054	MX34020SF1 MX3402	MV04000DE4	MX34020NF1	MX34R20HF4T	MX34020UF1	MX34Q20ATF8T40	MX34R20VF1	
20	MX34020SF1		MX34020PF1	MX34020NF3		MX34020UF3			
	MX34024SF1 (Note 1)	(Note 4)	MX34024NF1	MX34R24HF4T	MX34024UF1				
24	WX340245F1		(Note 1)	MX34024NF3	MX34R24HF41	MX34024UF3			
	MX34024SF4			MX34024NF4					
28	MX34028SF1	28 MX34028SF1		(Note 1)	MX34028NF2	MX34R28HF4T	MX34028UF2		
20				(Note 1)	MX34028NF3	WAS4RZONF41	MX34028UF3		
	MX34032SF1	MX34032NF2 MX34032NF3		MX34032NF2		MX34032UF2	MX34Q32BTF1		
			MX34R32HF4T	MX34032UF3	MX34Q32BTF1T30	MX34R32VF1			
32							MX34Q32BTF1R200		
	MX34032SF4			MX34032NF4	MX34R32HF8T		MX34Q32BTF2-1T30		
	MX34032SF5			MX34032NF5	MX34R32HFDT				
	MX34036SF1			MX34036NF2	MX34R36HF4T	MX34036UF2			
36				W/X041X00111 41	MX34036UF3				
	MX34036SF4			MX34036NF4					
40	MX34040SF1			MX34040NF2		MX34040UF2			
	40 1000000011			MX34040NF3		MX34040UF3			

Note 1) Please use MX84 series cables, for 7, 24, and 28 cable connection including the socket side. (For MX84 series, please refer to reference number MB-0330-*.)

Materials and Finishes

Socket Housing (Cable connection)

Component	Material		
Housing	PPE + PA66 (ALLOY)		
Retainer	PPE + PA66 (ALLOY)		



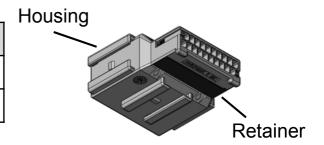
Socket Contact (Cable connection)

Component	Material / Finish		
Contact	Highly Conductive Copper Alloy / Sn plating		



Pin Housing (Cable connection)

Component	Material / Finish		
Housing	PPE + PA66(ALLOY)		
Retainer	PPE + PA66(ALLOY)		



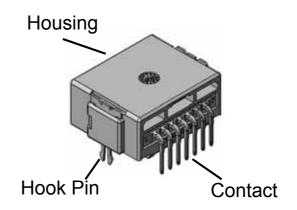
Pin Contact (Cable connection)

Component	Material / Finish		
Contact	Highly Conductive Copper Alloy / Sn plating		



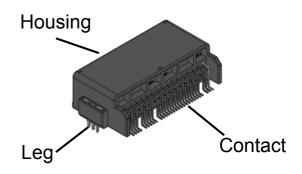
Angle Pin Header (Flow DIP)

Component	Material / Finish
Housing	SPS GF 30
Contact	Brass/ Sn plating
Hook Pin *With screw hole, not available for pin count larger than 12 position	Copper Alloy / Sn plating



Angle Pin Header (SMT)

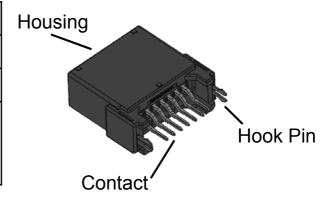
Component	Material / Finish		
Housing	PPS GF 40		
Contact	Copper Alloy / Sn plating		
Leg	Brass/ Sn plating		



Materials and Finishes

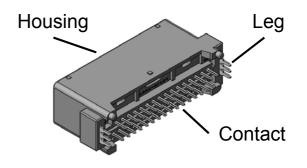
Straight Pin Header (Flow DIP)

Components	Material / Finish		
Housing	SPS GF 30		
Contact	Brass / Sn plating		
Hook Pin *With screw hole, not available for pin count larger than 12 position	Copper alloy / Sn plating		



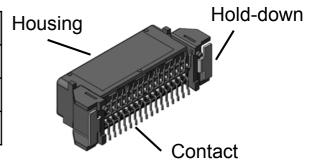
Straight Pin Header (Reflow DIP)

Components	Material / Finish		
Housing	PPS GF 40		
Contact	Copper alloy / Sn plating		
Leg *Not available for 20 position	Brass / Sn plating		



Straight Pin Header (SMT)

Components	Material / Finish		
Housing	PPS GF 40		
Contact	Copper alloy / Sn plating		
Hold-down	Brass / Sn plating		



Socket Housing / Pin Housing (Cable connection type)

Num ber	Socket Housing			Pin Hou	ısing
of Cont acts	Part Number	Drawing		Part Number	Drawing
3	MX34003SF1	SJ100823			
5	MX34005SF1	SJ100825			
	MX34007SF1	SJ104416		(Note 1)	
7	MX34007SF4 (Note 3)	SJ109859			
	MX34008SF4	SJ109127			
8	MX34E08SF1 (Note 2)	SJ106203			
	MX34012SF1	SJ100717		MX34012PF1	SJ111563
12	MX34012SF4 (Note 3)	SJ108275			
16	MX34016SF1	SJ038754		MX34016PF1	SJ112590
20	MX34020SF1	SJ038752		MX34020PF1	SJ104399
	MX34024SF1	SJ100271		(Note 1)	
24	MX34024SF4 (Note 3)	SJ107990			
28	MX34028SF1	SJ038623		(Note 1)	
	MX34032SF1	SJ038756			
	MX34032SF4	C 1114400			
32	(Note 3)	SJ114408			
	MX34032SF5	SJ114627			
	(Note 3)		33114027		
	MX34036SF1	SJ100270			
36	MX34036SF4 (Note 3)	SJ108316			
40	MX34040SF1	SJ038526			

- Note 1) Please use MX84 series cables, for 7, 24, and 28 cable connection including the socket side. (For MX84 series, please refer to reference number MB-0330-*.)
- Note 2) Basically, for the mating combination of socket side and pin side the insulators should be of the same or similar color.

However, for MX34E08~ socket side is light blue and the pin side is black. In addition, the contact arrangement of the mating part of the MX34E08~ is different from that of the MX34008~. (See the figure below)

< MX34E08SF1 >

< MX34008SF4 >





Note 3) This product is different key mating type.

Socket Contact (For cable connection type)

Part Number	Drawing	Applicable Cable
M34S75C4F1	SJ038527	AVSS 0.3mm ² ,CHFUS 0.22~0.35mm ²
M34S75C4F2	SJ038528	AVSS 0.5mm ² ,CHFUS 0.5~0.75mm ² CAVS 0.5mm ² ,CHFS 0.75mm ²
M34S75C4F3 (Note 4)	SJ038747	CAN SD 0.35mm ²
M34S75C4F4 (Note 4)	SJ038893	AVSS 0.85mm ² ,CAVS 0.85mm ²
M34S75C4F5	SJ109336	CHFUS 0.13mm ²

Note 4) M34S75C4F3 / 4 can only be inserted into the two housing cavity positions at the both ends of the connector.

(8 position type MX34E08SF1 can be inserted in all locations.)

· Handling Instruction for Crimp tool for Socket Contact is as below.

Applicable Contact	Hand Crimp Tool	Semi-automatic Applicator	Automatic Applicator
M34S75C4F1	CT150-2-MX34 (T700261)	2502 MV24D 2	2502 MV24D 2D
M34S75C4F2	CT150-2B-MX34 (T700261)	3502-MX34D-2 (T703418)	3502-MX34D-3B (T703501)
M34S75C4F5	_		
M34S75C4F3,4	CT150-2C-MX34 (T700392)	3502-MX34C-2 (Please contact us for details)	3502-MX34C-3B (Please contact us for details)

[·] Extraction tool for Socket Contact is "ET-MX34-1" (T711140).

Pin Contact (Cable connection type)

Part Number	Drawing	Applicable Cable (Note)
M34P75C4F1	SJ103146	AVSS 0.3mm ² , CHFUS 0.22~0.35mm ²
M34P75C4F2	SJ103147	AVSS 0.5mm ² , CHFUS 0.5~0.75mm ² CAVS 0.5mm ²
M34P75C4F5	SJ109337	CHFUS 0.13mm ²

·Handling Instruction for Crimp tool for Pin Contact is a below.

Applicable Contact	Hand Crimp Tool	Semi-automatic Applicator	Automatic Applicator
M34P75C4F1	CT150-2-MX34 (T700261)	2502 MY24D 2	2502 MV24D 2D
M34P75C4F2	CT150-2B-MX34 (T700261)	3502-MX34D-2 (T703418)	3502-MX34D-3B (T703501)
M34P75C4F5	_		

· Extraction tool for Pin contact is "ET-MX34P-1" (T711154).

Angle Pin Header

Nu mb	Socket H	ousing	Angle Pin Heade	er (Flow DIP)	Angle Pin Head	der (SMT)
er of Co nta cts	Part Number	Drawing	Part Number	Drawing	Part Number	Drawing
0	MV240020E4	Please refer	MX34003NF1	SJ100824	MV24D02UE4T	C 1440227
3	MX34003SF1	to Page 5	MX34003NF3 (Note 5)	SJ110997	MX34R03HF4T	SJ110327
	_	Please refer	MX34005NF1	SJ100826		
5	MX34005SF1	to Page 5	MX34005NF3 (Note 5)	SJ116927	MX34R05HF4T	SJ110328
7	MX34007SF1	Please refer to Page 5	MX34007NF1	SJ104514	MX34R07HF4T	SJ110662
	MX34008SF4	Please refer to Page 5			MX34R08HF4T	SJ110338
8		Please refer	MX34E08NF1	SJ106197		
	MX34E08SF1	to Page 5	MX34E08NF3 (Note 5)	SJ116929		
		Diago refer	MX34012NF1	SJ100715		
12	MX34012SF1	Please refer to Page 5	MX34012NF3 (Note 5)	SJ107602	MX34R12HF4T	SJ110663
	MX34012SF4	Please refer to Page 5	MX34012NF4 (Note 3)	SJ118320	MX34R12HF8T (Note 3)	SJ114629
	Diagram	Please refer	MX34016NF1	SJ038753]	
16	MX34016SF1	to Page 5	MX34016NF3 (Note 5)	SJ107603	MX34R16HF4T	SJ110664
		Please refer	MX34020NF1	SJ038751]	_
20	MX34020SF1	to Page 5	MX34020NF3 (Note 5)	SJ107604	MX34R20HF4T	SJ110665
		Diagram	MX34024NF1	SJ100269		
24	MX34024SF1	Please refer to Page 5	MX34024NF3 (Note 5)	SJ107605	MX34R24HF4T	SJ110666
	MX34024SF4	Please refer to Page 5	MX34024NF4 (Note 3)	SJ107989		
		Diagonator	MX34028NF2	SJ106304		
28	MX34028SF1	Please refer to Page 5	MX34028NF3 (Note 5)	SJ107606	MX34R28HF4T	SJ119976
		Diagon refer	MX34032NF2	SJ106305		
	MX34032SF1	Please refer to Page 5	MX34032NF3 (Note 5)	SJ107607	MX34R32HF4T	SJ110668
32	MX34032SF4	Please refer to Page 5	MX34032NF4 (Note 3)	SJ114407	MX34R32HF8T (Note 3)	SJ114413
	MX34032SF5	Please refer to Page 5	MX34032NF5 (Note 3)	SJ114626	MX34R32HFDT (Note 3)	SJ114628
		Diagonal	MX34036NF2	SJ106307		
36	MX34036SF1	Please refer to Page 5	MX34036NF3 (Note 5)	SJ107608	MX34R36HF4T	SJ110669
	MX34036SF4	Please refer to Page 5	MX34036NF4	SJ108315		
			MX34040NF2	SJ106309		
40	MX34040SF1	Please refer to Page 5	MX34040NF3	SJ107609		
			(Note 5)	00107009		

Note 3) This product is different key mating type.

Note 5) Contacts for part number (~F3) is post plated, (~F1 or ~F2) is pre plated. The only difference between the two last digits of the part number is plating.

Straight Pin Header

Number of Contacts	Socket Housing		Straight Pin (Flow D		Straight Pin He (Reflow DIF	
er of acts	Part Number	Drawing	Part Number	Drawing	Part Number	Drawing
5	MX34005SF1	Please refer to Page 5	MX34005UF1	SJ104369		
7	MX34007SF1	Please refer to Page 5	MX34007UF1	SJ104370		
,	MX34007SF4	Please refer to Page 5	MX34007UF4 (Note 3)	SJ109858		
		Please	MX34012UF1	SJ100716		
12	MX34012SF1	refer to Page 5	MX34012UF3 (Note 5)	SJ107610		
	MX34012SF4	Please refer to Page 5	MX34012UF4 (Note 3)	SJ108274		
		Please	MX34016UF1	SJ038766		
16	MX34016SF1	refer to Page 5	MX34016UF3 (Note 5)	SJ107611		
		Please	MX34020UF1	SJ038765	MX34Q20ATF8T40	
20	MX34020SF1	refer to Page 5	MX34020UF3 (Note 5)	SJ107612	(Note 6)	SJ121464-1
		Please	MX34024UF1	SJ100221		
24	MX34024SF1	refer to Page 5	MX34024UF3 (Note 5)	SJ107613		
		Please	MX34028UF2	SJ106312		
28	MX34028SF1	refer to Page 5	MX34028UF3 (Note 5)	SJ107614		
			MX34032UF2	SJ106313	MX34Q32BTF1 (Note 7)	SJ119062
32	MX34032SF1	Please refer to Page 5	MX34032UF3 (Note 5)	SJ107615	MX34Q32BTF1T30 (Note 7)	SJ121243
32					MX34Q32BTF1R200 (Note 7)	SJ121453
	MX34032SF4	Please refer to Page 5			MX34Q32BTF2-1T30 (Note 3)	SJ121244
		Please	MX34036UF2	SJ106314		
36	MX34036SF1	refer to Page 5	MX34036UF3 (Note 5)	SJ107616		
_		Please	MX34040UF2	SJ106315		
40	MX34040SF1	refer to Page 5	MX34040UF3 (Note 5)	SJ107617		

Number of Contacts	Socket Housing		Socket Housing Straight Pin Header (SMT)		
er of cts	Part Number Drawing		Part Number	Drawing	
12	MX34012SF1	Please refer to Page 5	MX34R12VF1	SJ109156	
20	MX34020SF1	Please refer to Page 5	MX34R20VF1	SJ106351	
32	MX34032SF1	Please refer to Page 5	MX34R32VF1	SJ106352	

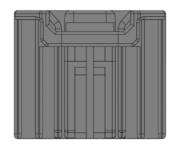
- Note 3) This product has different key mating type.
- Note 5) Contacts for part number (~F3) is post plated, (~F1 or ~F2) is pre plated. The only difference between the two last digits of the part number is plating.
- Note 6) This product is fixed by the contact DIP area (without leg) only.

 Please secure sufficient strength in the housing accordingly to the situation of usage before use.
- Note 7) Only the packaging (stick, tray, embossed) of these 3 items are different.

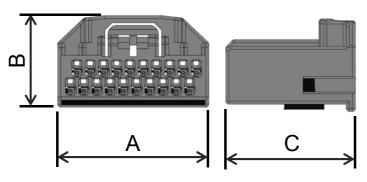
Outer Dimensions

Socket Housing

Unit: mm

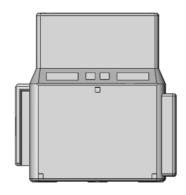


Note) Drawing of 20 position type

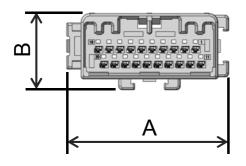


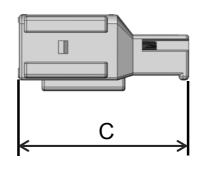
Number of Contacts		Dimension A	Dimension B	Dimension C	
	3	10.8			
	5	15.2	12.2		
	7	19.6			
	MX340	12.9	15.2		
8	MX34E	11.7	15.7		
	12	16.3			
	16	20.7		21.3	
	20	25.1			
	24	29.5	15.2		
	28	33.9	13.2		
	32	38.3			
	36	42.7			
	40	47.1			

Pin Housing



Number of Contacts	Dimension A	Dimension B	Dimension C
12	24.2		
16	28.6	15.6	34.8
20	33		





Note) Drawing of 20 position type

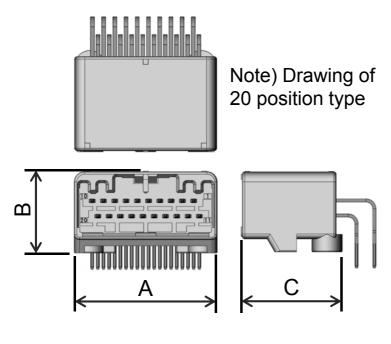
Unit: mm

Outer Dimensions

Angle Pin Header (DIP)




Unit: mm

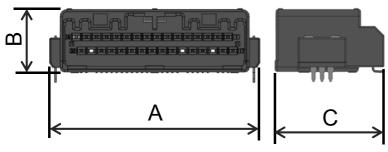


Number of Contacts	Dimension A	Dimension B	Dimension C
3	15.8		
5	20.4	10.7	18.7
7	24.8		
8 (MX34E)	18.1	14.2	18.1
12	19.1		
16	23.5		
20	27.9		
24	32.3	16	40.0
28	36.7	16	19.9
32	41.1		
36	45.5		
40	49.9		

Angle Pin Header (SMT)



Note) Drawing of 32 position type



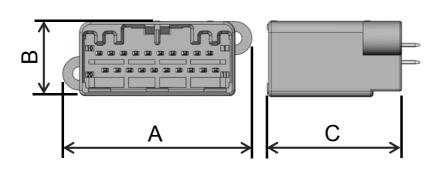
Number of Contacts	Dimension A	Dimension B	Dimension C
3	18		
5	22.6	10.9	
7	27		
8	20.1		
12	23.7		
16	28.1		23.75
20	32.5	1.1	
24	36.9	14	
28	41.3		
32	45.7		
36	50.1		

Unit: mm

Outer Dimensions

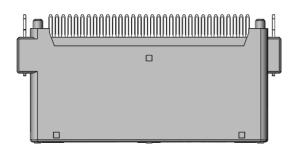
Straight Pin Header (Flow DIP)

Note) Drawing of 20 position type

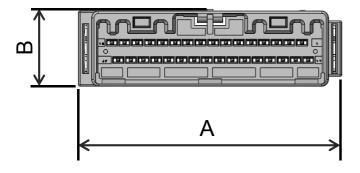


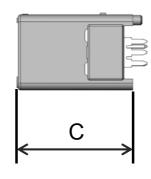
Number of Contacts	Dimension A	Dimension B	Dimension C	
5	20.4	10.4		
7	24.8	10.4		
12	25.1		23.7	
16	29.5	13.4		
20	33.9			
24	38.3			
28	42.7			
32	47.1			
36	51.5			
40	55.9			

Straight Pin Header (Reflow DIP)



Number of Contacts	Dimension A	Dimension B	Dimension C
20	32.5	13.3	19.8
32	45.7	13.3	19.0





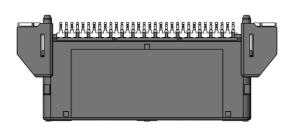
Note) Drawing of 32 position type

Unit: mm

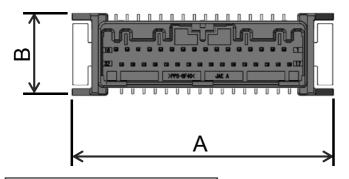
Outer Dimensions

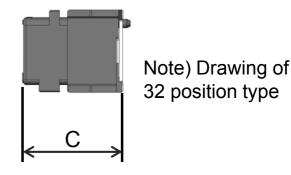
Straight Pin Header (SMT)

Unit: mm



Number of Contacts	Dimension A	Dimension B	Dimension C
12	29.4		
20	38.2	16	19.5
32	51.4		





Technical Documents

	Specifications	Handling Instructions	
Pin Housing (Cable connection)	JACS-1754-4	JAHL-1754-1	
Socket SMT Type	JACS-1754-10	10111 4754	
Others	JACS-1754	JAHL-1754	

Notice:

- 1. The values specified in this brochure are only for reference. The products and their specifications are subject to change without notice. Contact our sales staff for further information before considering or ordering any of our products. For purchase, a product specification must be agreed upon.
- 2. Users are requested to provide protection circuits and redundancy circuits to ensure safety of the equipment, and sufficiently review the suitability of JAE's products to the equipment.
- 3. The products presented in this brochure are designed for the uses recommended below.

We strongly suggest you contact our sales staff when considering use of any of the products in any other way than the recommended applications or for a specific use that requires an extremely high reliability.

- (1) Applications that require consultation:
- (i) Please contact us if you are considering use involving a quality assurance program that you specify or that is peculiar to the industry, such as:

Automotive electrical components, train control, telecommunications devices (mainline), traffic light control, electric power, combustion control, fire prevention or security systems, disaster prevention equipment, etc.

(ii) We may separately give you our support with a quality assurance program that

you specify, when you think of a use such as:

Aviation or space equipment, submarine repeaters, nuclear power control systems, medical equipment for life support, etc.

(2) Recommended applications include:

Computers, office appliances, telecommunications devices (terminals, mobile units), measuring equipment, audiovisual equipment, home electric appliances, factory automation equipment, etc.

Japan Aviation Electronics Industry, Limited

^{*} The specifications in this brochure are subject to change without notice. Please contact JAE for information.