

Compact Waterproof Automotive In-line Connector

MX80 Series

CONNECTOR MB-0354-4 Feb.2021

RoHS Compliant



The MX80 Series is a family of compact waterproof automotive in-line connectors. They are miniaturized by design and ideal for use in areas where vehicle mounting space is limited. MX80 Series connectors support a varying wire size range for exceptional power and control.

Applicable Market Segments

• Example automotive applications include but are not limited to side view mirrors, interior/exterior lighting, sunroof modules, body sensors, and peripheral devices.

Features

ISO/JASO/EWCAP/VDA standard 0.64 mm tab size Terminal Position Assurance (TPA) on pin and socket housing USCAR-2 and LV214 Tested IPX7 ingress protection rated Compatible with 2.54mm pitch pin contacts Integrated bracket supports chassis fastening vehicle clips

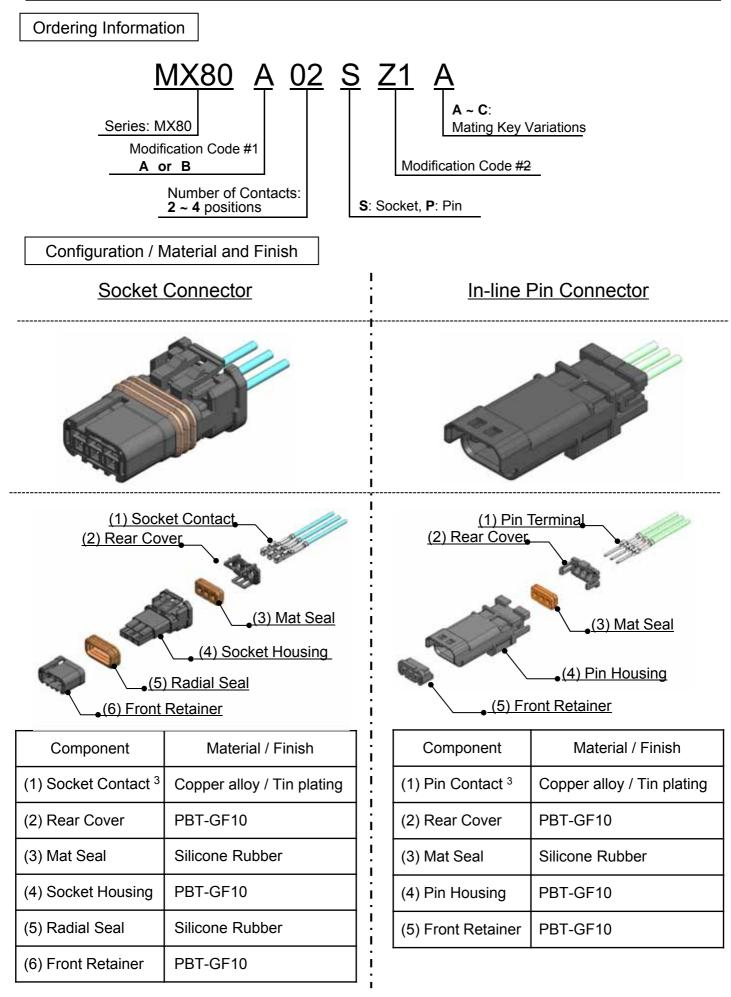
General Specifications

Number of Contacts	2, 3, and 4 positions				
Operating Temperature Range	-40 ~ +125	-40 ~ +125 ¹			
Applicable Wire	0.13 ~ 1.0mm² nominal cross-section Cable types recommended: (FLRY-A, FLRY-B, AESSX, FLCUSNRY, etc.)				
	Wire Size	Number of Positions			
		2	3	4	
Rated Current ²	0.13 mm²	4.2 A	3.7 A	3.6 A	
	0.35 mm²	7.1 A	6.4 A	5.8 A	
	1.0 mm²	10.3 A	10.0 A	9.5 A	
Dielectric Withstanding Voltage	AC 500V (1 minute)				

Note 1. This range includes temperature increase from current load.

Note 2. Ambient temperature is 80°C when amperage was measured.

JAE Connector Div. Proprietary. Copyright © 2021, Japan Aviation Electronics Industry, Ltd.



Note 3. Contacts are sold separately and are not integrated into connector at the time of delivery.

Part Numbers and Drawing Numbers

Socket Connector / In-line Pin Connector

Number	Socket Connector			In-line Pin Connector	
of Contacts	Part Number	Drawing Number		Part Number	Drawing Number
	MX80A02SZ1A	SJ121265	⇔	MX80B02PZ1A	SJ121264
2	MX80A02SZ1B ⁴	SJ121361	ţ		
	MX80A02SZ1C ⁴	SJ121362	ţ		
3	MX80A03SZ1A	SJ121229	ŧ	MX80B03PZ1A	SJ121228
4	MX80A04SZ1A	SJ121382	Ŷ	MX80B04PZ1A	SJ121381

Note 4. This product is different mating key type.

Socket Contact

Part Number Drawing Number		Applicable Wire
MX80S08K3F1	SJ121371	0.75 ~ 1.0mm ² wire (FLRY-A, FLRY-B,AESSX)
MX80S08K4F1	SJ121372	0.3 ~ 0.5mm ² wire (FLRY-A, FLRY-B, AESSX)
MX80S08K5F1	SJ121373	0.13 ~ 0.22mm ² wire (FLRY-A,FLCUSNRY)

Pin Contact

Part Number	Drawing Number	Applicable Wire
MX80P08K3F1	SJ121482	0.75 ~ 1.0mm ² wire (FLRY-A, FLRY-B, AESSX)
MX80P10K4F1	SJ121374	0.3 ~ 0.5mm ² wire (FLRY-A, FLRY-B, AESSX)
MX80P10K5F1	SJ121483	0.13 ~ 0.22mm ² wire (FLRY-A,FLCUSNRY)

Dummy plug

Part Number	Drawing Number	Applicable Connector
MX80A000XD1	SJ122489	All connector

Note 5. Dummy plug is used to seal off connector in case cavities are not plugged with terminal wire.

Applicable Tools

Tool type	Tool Part number	Applicable Contact and Connector	Tool Handling Instructions
	CT150-19C-MX80	Contact for 0.75 ~ 1.0mm ² wire	T700459
Hand Crimp Tool	CT150-19D-MX80	Contact for $0.3 \sim 0.5 \text{mm}^2$ wire	T700460
	CT150-19E-MX80	Contact for 0.13 ~ 0.22mm ² wire	T700461
Semi-automated Applicator	3502-MX80-2	All Contact	T703574
Contact	ET-MX80S	All Socket Connector	T711250
Extraction Tool	ET-MX80P	All In-line Pin Connector	T711251
Retainer Extraction Tool	RT-MX80P	All In-line Pin Connector	T714405
Guide For Retainer Extraction Tool	AT-MX80P-1	In-line Pin Connector (3 positions)	(T714405)
	AT-MX80P-2	In-line Pin Connector (2,4 positions)	(1714405)

Note 6. For details on how to use each tool, refer to the tool handling instruction and connector handling instruction.

Specification and Handling Instructions

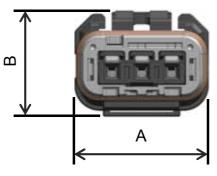
Specification	Connector Handling Instructions	
JACS-11280-1 (USCAR-2) 7		
JACS-11280-2 (LV214) ⁷	JAHL-11280	

Note 7. There are some deviations to each specifications.

Outer Dimension

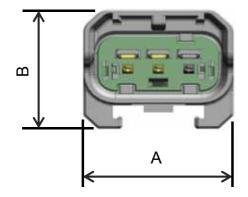
Socket Connector

		U	nit: mm
No. of Contacts	A	В	С
2	8.9		
3	11.45	9.1	18.7
4	14		

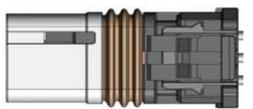


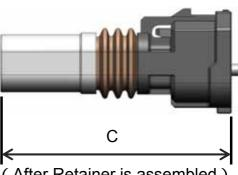
In-line Pin Connector

		Unit:	mm
No. of Contacts	A	В	С
2	9.9	10.4	
3	12.45	10.75	31.8
4	15	10.75	



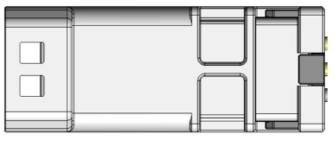
*Below is 3 positions type

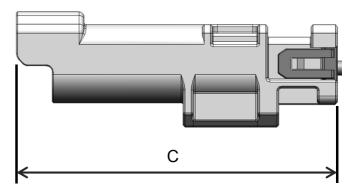




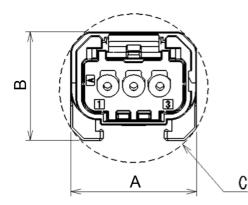
(After Retainer is assembled)

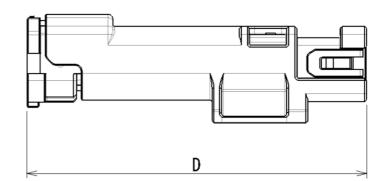
*Below is 3 positions type





Dimensions (when mated)





Unit: mm

Number of Contacts	A	В	C ⁸	D
2	9.9	10.4	Ф13.35	
3	12.45	10.75	Ф14.75	33.6
4	15	10.75	Ф16.15	

Note 8. The above dimensions are the target value for a circumscribed circle size. Please note that each connector through-hole size is "C + 2mm".

Notice:

The values specified in this brochure are only for reference. The products and their specifications are subject to change without notice. Contact our sales staff for further information before considering or ordering any of our products. For purchase, a product specification must be agreed upon.
Users are requested to provide protection circuits and redundancy circuits to ensure safety of the equipment, and sufficiently review the suitability of JAE's products to the equipment.

3. The products presented in this brochure are designed for the uses recommended below.

We strongly suggest you contact our sales staff when considering use of any of the products in any other way than the recommended applications or for a specific use that requires an extremely high reliability.

(1) Applications that require consultation:

(1) Please contact us if you are considering use involving a quality assurance program that you specify or that is peculiar to the industry, such as:

Automotive electrical components, train control, telecommunications devices (mainline), traffic light control, electric power, combustion control, fire prevention or security systems, disaster prevention equipment, etc.

(ii) We may separately give you our support with a quality assurance program that

you specify, when you think of a use such as :

Aviation or space equipment, submarine repeaters, nuclear power control systems, medical equipment for life support, etc.

(2) Recommended applications include:

Computers, office appliances, telecommunications devices (terminals, mobile units), measuring equipment, audiovisual equipment, home electric appliances, factory automation equipment, etc.

Japan Aviation Electronics Industry, Limited

* The specifications in this brochure are subject to change without notice. Please contact JAE for information.