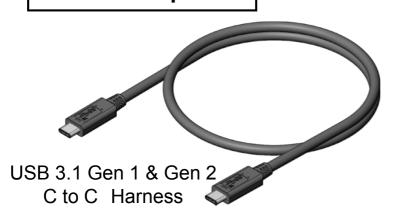




USB Type-C™ **DX07 Series Harness**

CONNECTOR MB-0324-4 July 2018

RoHS Compliant





USB 3.1 Gen 1 & Gen 2 C to C Harness with Screw Lock



<<Outline>>

The DX07 Series connectors are compatible with the next-generation USB specification "USB Type-CTM" and are expected to become popular as a standard interface for various devices

Note) USB Type-CTM is a trademark of USB Implementers Forum, Inc.

Features

- Compatible with Universal Serial Bus Type-C Specification Release 1.3
- Compatible with USB Power Delivery 3.0
- Compatible with 10Gbps SuperSpeed Plus communication (USB 3.1 Gen2)
- Supports 5A max power supply (Compatible with USB Power Delivery)
- Reversible plug structure with no need to worry about the plug orientation.
- Superior EMI / EMC characteristics.
- Lock structure with superior durability.
- Realizes downsizing of hood.
- Available with a screw lock for securely fixing to the device housing. (The screw lock attachment dimensions conform to the screw lock USB Type-C standard.)

Applicable Markets

Smartphones, tablets, notebook PCs, TV, monitor, gaming devices, external storage mediums, digital cameras, and other small portable devices and industrial equipment

General Specifications

Connector Type	Type-C Plug on Both Ends			
Part Number	DX07518S10N 18747	DX07518S20K 18747	DX07518B10N 19114	DX07518B20K 19114
Length	1m	2m	1m	2m
Rated Current	5 A max.	3 A max.	5 A max.	3 A max.
Applicable Standards	USB 3.1 Gen 2	USB 3.1 Gen 1	USB 3.1 Gen 2	USB 3.1 Gen 1
Applicable Standards	USB Power		Pelivery Rev 3.0	
Material / Color (hood, bushing, and cable jacket)	PVC / Black		TPE / Black	
USB Certification	Certified			Now Planned
TID	5,200,000,570	3,200,000,113	5,210,000,570	-
No. of Contacts for Plug	24 pos.			
Rated Voltage	AC 20 V r.m.s.			
Contact Resistance	Initial 40 mΩ max.			
Dielectric Withstanding Voltage	AC 40 V r.m.s. (for 1 minute)			
Insulation Resistance	Initial 10 MΩ min.			
Operating Temperature Range	+10°C to +40°C -20°C to +50°C		+50°C	
Mating Durability	10,000 times			

Connector Type	DX07 Cable Harness with Screw Lock		
Part Number	DX07550B10N19510	DX07550B20K19510	
Length	1m	2m	
Rated Current	5 A max.	5 A max.	
Applicable Standards	USB 3.1 Gen 2	USB 3.1 Gen 1	
Applicable Standards	USB PD Revision 3.0		
Material / Color	TPE / Black		
(hood, bushing, and cable jacket)			
USB Certification	Under Planning		
TID	_		
No. of Contacts for Plug	24 pos.		
Rated Voltage	AC 20 V r.m.s.		
Contact Resistance	Initial 40 mΩ or less		
Dielectric Withstanding Voltage	AC 40 V r.m.s. (for 1 minute)		
Insulation Resistance	Initial 10 MΩ min.		
Operating Temperature Range	-20°C to +50°C		
Mating Durability	10,000 times		

Connector Type	Type-C Plug to USB3.1 Standard-A Plug Cable Harness		
Part Number	DX07519S10L19294 DX07519B10L18		
Length	1m		
Rated Current	3 A max.		
Applicable Standards	USB 3.1 Gen 2		
Material / Color (hood, bushing, and cable jacket)	PVC / Black	TPE / Black	
USB Certification	Certified	Certified	
TID	5,200,000,613	5,200,000,613	
No. of Contacts for Plug	USB Type-C side: 24 pos. USB3.1 Standard-A side: 9 pos.		
Rated Voltage	AC 20 V r.m.s.		
Contact Resistance	USB Type-C side: Initial 40 mΩ max. USB3.1 Standard-A side: Initial 50 mΩ max.		
Dielectric Withstanding Voltage	AC 40 V r.m.s. (for 1 minute)		
Insulation Resistance	Initial 10 MΩ min.		
Operating Temperature Range	+10°C to +40°C	-20°C to +50°C	
Mating Durability	USB Type-C side: 10,000 times (Based on USB Type-C Standard) USB3.1 Standard-A side: 1,500 times (Based on USB3.1 Standard)		

Materials and Finishes

Component	Material and Finish
Plug	DX07P024AJ5
Paddle Guard	Multi-layer glass-epoxy board
Back Shell	Stainless steel
Locator	Glass-reinforced nylon
Accessory Parts	Heat resistant tape, adhesive, and others
Inner Mold	PA
Outer Mold	PVC Black or TPE Black
Cable Jacket	PVC Black or TPE Black
Screw	Stainless steel

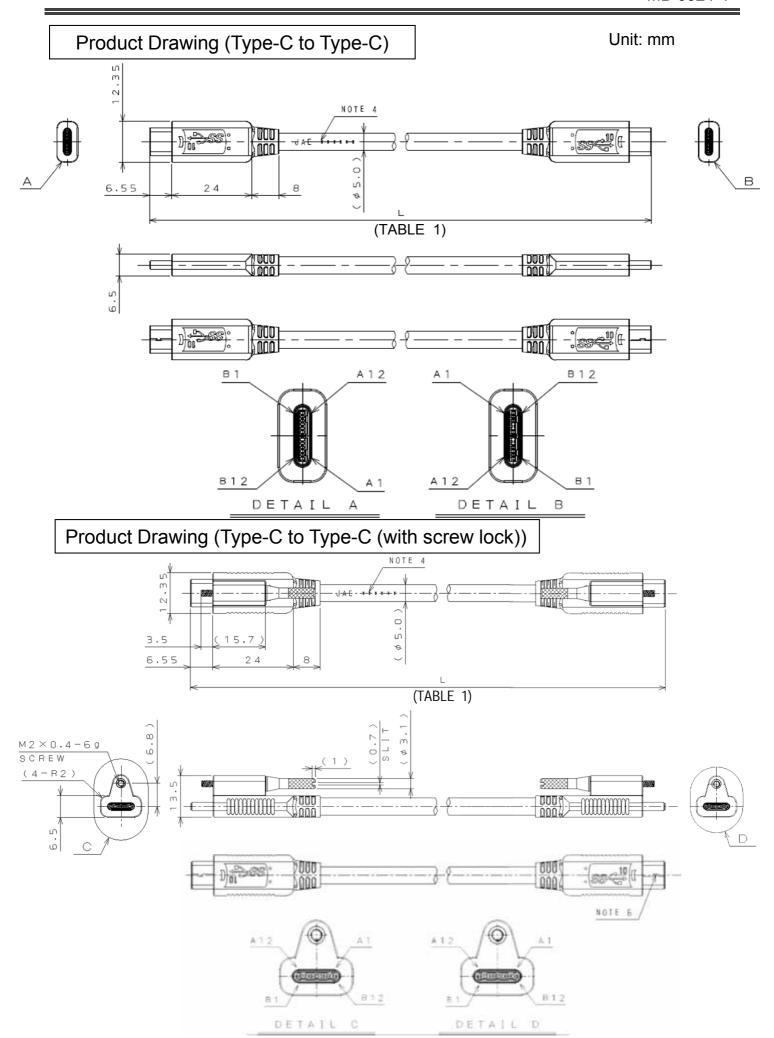
Note: Please refer to the Product Drawings for further details.

Ordering Information

S: PVC Black / B: TPE Black

DX07 5 18 S 10 N Series DX07: USB Type C Last 5 digits of the **Drawing Number** 5: Plug 18: USB3.1 C to C N: Gen2 5A / K: Gen1 3A 19: USB3.1 C to A L: Gen2 3A 50: USB3.1 C to C with screw lock 10: 1000mm / 20: 2000mm

Harness Type Part Number Drawing No. Specifications DX07518S10N18747 SJ118747 DX07518S20K18747 **USB Type-C** DX07518B10N19114 **USB Type-C** SJ119114 JACS-40186 DX07518B20K19114 **USB Type-C** DX07550B10N19510 to SJ119510 **USB Type-C** DX07550B20K19510 (with screw lock) **USB Type-C** DX07519S10L19294 SJ119294 JACS-40187 USB 3.1 Standard-A DX07519B10L18748 SJ118748



- NOTE1. CIRCUIT SCHEMATIC OF PADDLE CARD IS SHOWN IN TABLE2.
 - 2. THIS CABLE ASSEMBLY IS FOR "USB3.1 TYPE-C TO TYPE-C" SPEC and "USB Type-C Locking Connector" SPEC.
 - 3. USB VERSION AND USB LOGO VERSION ARE SHOWN IN TABLE1.
 - 4. LOT NUMBER IS MARKED BETWEEN EACH OUTER MOLD.
 - 5. 100% OPEN, SHORT & MIS-WIRE TEST.
 - 6. DIRECTION OF SHELL JOINT IS OPTIONAL.
 - 7. RECOMMENDED SCREW TIGHTENING TORQUE: 0.2 ~ 0.25N·m.

 (APPLY TO THE CABLE WITH SCREW LOCK)

```
LOT No.

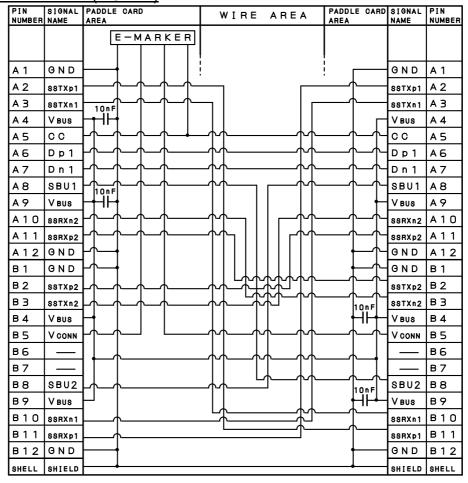
6T 7 9 07

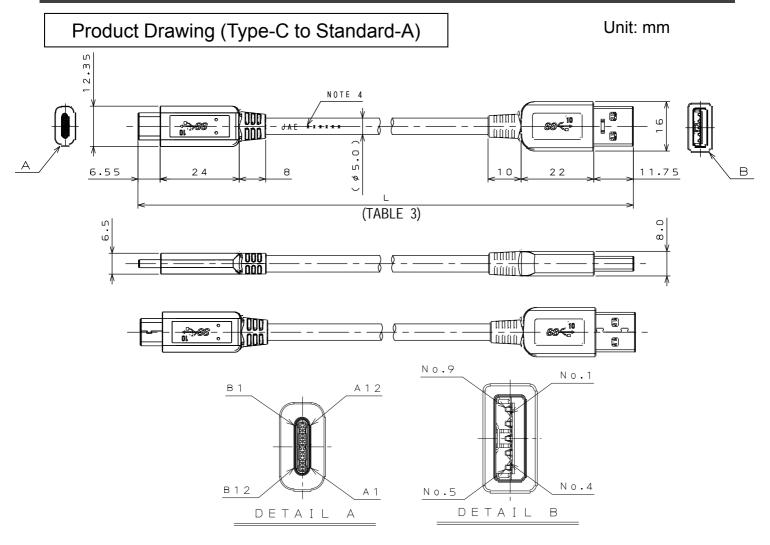
MONTH(Oct.:0, Nov.:X, Dec.:Y)
YEAR
PRODUCTION AREA
```

TABLE 1

Part Number	L	USB Version	USB Logo
DX07518S10N18747			
DX07518B10N19114	1000	USB 3.1 Gen 2	
DX07550B10N19510			
DX07518S20K18747			
DX07518B20K19114	2000	USB 3.1 Gen 1	
DX07550B20K19510			

TABLE 2 (NOTE1)





NOTE1. CIRCUIT SCHEMATIC OF PADDLE CARD IS SHOWN IN TABLE4.

- 2. THIS CABLE ASSEMBLY IS FOR "USB3.1 TYPE-C TO STANDARD-A" SPEC.
- 3. USB VERSION AND USB LOGO VERSION ARE SHOWN IN TABLE3.
- 4. LOT NUMBER IS MARKED BETWEEN EACH OUTER MOLD.
- 5. 100% OPEN, SHORT & MIS-WIRE TEST.

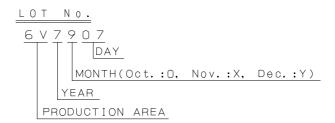
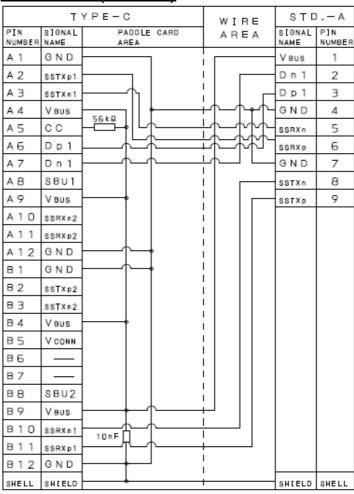


TABLE 3

Part Number	L	USB Version	USB Logo
DX07519S10L19294	1000	USB 3.1 Gen 2	
DX07519B10L18748	1000		

TABLE 4 (NOTE1)



Notice:

- 1. The values specified in this brochure are only for reference. The products and their specifications are subject to change without notice. Contact our sales staff for further information before considering or ordering any of our products. For purchase, a product specification must be agreed upon.
- 2. Users are requested to provide protection circuits and redundancy circuits to ensure safety of the equipment, and sufficiently review the suitability of JAE's products to the equipment.
- 3. The products presented in this brochure are designed for the uses recommended below.

We strongly suggest you contact our sales staff when considering use of any of the products in any other way than the recommended applications or for a specific use that requires an extremely high reliability.

- (1) Applications that require consultation:
- (i) Please contact us if you are considering use involving a quality assurance program that you specify or that is peculiar to the industry, such as:

Automotive electrical components, train control, telecommunications devices (mainline), traffic light control, electric power, combustion control, fire prevention or security systems, disaster prevention equipment, etc.

(ii) We may separately give you our support with a quality assurance program that

you specify, when you think of a use such as:

Aviation or space equipment, submarine repeaters, nuclear power control systems, medical equipment for life support, etc.

(2) Recommended applications include:

Computers, office appliances, telecommunications devices (terminals, mobile units), measuring equipment, audiovisual equipment, home electric appliances, factory automation equipment, etc.

Japan Aviation Electronics Industry, Limited

* The specifications in this brochure are subject to change without notice. Please contact JAE for information.