

Technical Data Sheet Power Top LEDs

67-31A/SAC-AW1X2B9Z5/2T

Features

- 'P-LCC-3 package.
- .High flux output.
- .High current capability.
- .White package.
- .Optical indicator.
- .Colorless clear window.
- .Ideal for backlight and light pipe application.
- .Inter reflector.
- .Wide viewing angle.
- .Suitable for automatic placement equipment.
- .Suitable for reflow and wave solder processes.
- .Available on tape and reel (8mm Tape).
- .Pb-free.
- .The product itself will remain within RoHS compliant version.

Descriptions

- .The 67-31A series is available in soft orange, red and yellow. Due to the package design, the LED has wide viewing angle and optimized light coupling by inter reflector.
- .This feature makes the ideal for light pipe application. The low current requirement makes this device ideal for portable equipment or any other application where power is at a premium.

Applications

- .Indicator and backlight for audio and video equipment.
- .Indicator and backlight in office and family equipment.
- .Flat backlight for LCD's, switches and symbols.
- .Light pipe application.
- .General use.

Device Selection Guide

Chip	Emitted Color	Resin Color	
Material	Emitted Color	Resili Color	
AlGaInP	Reddish Orange	Water Clear	

Everlight Electronics Co., Ltd. http://www.everlight.com Rev. 3 Page: 1 of 11 Device No. :DSE-0002160 Prepared date: 25-Nov.-2016 Prepared by: Ya_Hui Fang



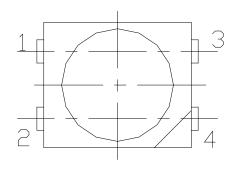


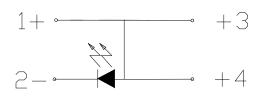
Page: 2 of 11

Technical Data Sheet Power Top LEDs

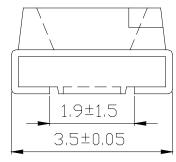
67-31A/SAC-AW1X2B9Z5/2T

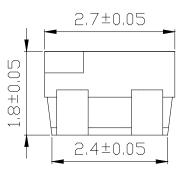
Package Dimensions

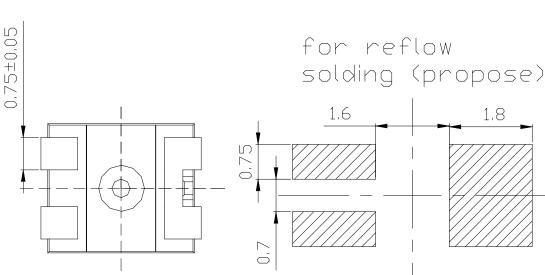




Polarity







Note: The tolerances unless mentioned is ± 0.1 mm; Unit = mm

Everlight Electronics Co., Ltd. http://www.everlight.com Rev. 3

Device No. :DSE-0002160 Prepared date: 25-Nov.-2016 Prepared by: Ya_Hui Fang



Technical Data Sheet Power Top LEDs

67-31A/SAC-AW1X2B9Z5/2T

Absolute Maximum Ratings (TA=25°C)

Parameter	Symbol	Rating	Unit
Reverse Voltage	V_R	5	V
Forward Current	I_{F}	50	mA
Peak Forward Current (Duty 1/10 @1KHz)	I_{FP}	100	mA
Power Dissipation	Pd	120	mW
Electrostatic Discharge(HBM)	ESD	2000	V
Operating Temperature	Topr	-40 ∼ +85	°C
Storage Temperature	T_{stg}	- 40 ∼ +90	°C
Soldering Temperature	Tsol	Reflow Soldering: 260 °C for 10 sec. Hand Soldering: 350 °C for 3 sec.	

Electronic-Optical Characteristics (TA=25°C)

Parameter	Symbol	Min.	Тур.	Max.	Unit	Condition
Luminous Intensity	I_{v}	1120		2850	mcd	$I_F=50mA$
Viewing Angle	$2\theta_{1/2}$		120		deg	I _F =50mA
Peak Wavelength	$\lambda_{ m P}$		621		nm	I _F =50mA
Dominant Wavelength	$\lambda_{ m d}$	605.5		625.5	nm	I _F =50mA
Spectrum Radiation Bandwidth	Δλ		18		nm	I _F =50mA
Forward Voltage	V_{F}	1.95		2.75	V	I _F =50mA
Reverse Current	I_R			10	μΑ	V _R =5V

Notes:

1. Tolerance of Luminous Intensity ±11%

2. Tolerance of Dominant Wavelength ±1nm

3. Tolerance of Forward Voltage $\pm 0.1 V$

Everlight Electronics Co., Ltd. http://www.everlight.com Rev. 3 Page: 3 of 11 Device No.: DSE-0002160 Prepared date: 25-Nov.-2016 Prepared by: Ya_Hui Fang



Technical Data Sheet Power Top LEDs

67-31A/SAC-AW1X2B9Z5/2T

Bin Range of Luminous Intensity

211 Tunge of Zummous Intensity					
Bin	Min.	Max.	Unit	Condition	
W1	1120	1420	med	I _F =50mA	
W2	1420	1800			
X1	1800	2250			
X2	2250	2850			

Bin Range of Dominant Wavelength

Group	Bin	Min.	Max.	Unit	Condition
A	E1	605.5	609.5	nm	I _F =50mA
	E2	609.5	613.5		
	E3	613.5	617.5		
	E4	617.5	621.5		
	E5	621.5	625.5		

Bin Range of Forward Voltage

Group	Bin	Min.	Max.	Unit	Condition	
В9	1	1.95	2.15			
	2	2.15	2.35	V	I _F =50mA	
	3	2.35	2.55			
	4	2.55	2.75			

Notes:

1. Tolerance of Luminous Intensity ±11%

2. Tolerance of Dominant Wavelength ±1nm

3. Tolerance of Forward Voltage $\pm 0.1 V$

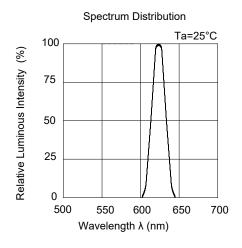
Rev. 3 Everlight Electronics Co., Ltd. http://www.everlight.com Page: 4 of 11 Device No.: DSE-0002160 Prepared date: 25-Nov.-2016 Prepared by: Ya_Hui Fang

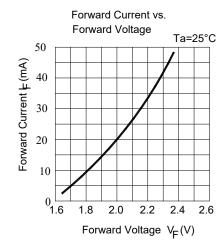


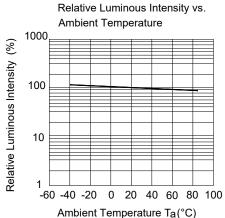
Technical Data Sheet Power Top LEDs

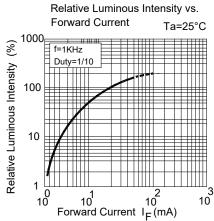
67-31A/SAC-AW1X2B9Z5/2T

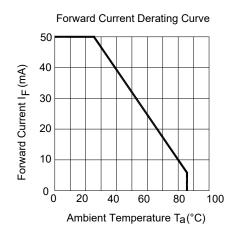
Typical Electro-Optical Characteristic Curves

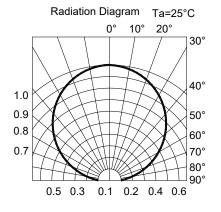












Rev. 3 Everlight Electronics Co., Ltd. http://www.everlight.com Page: 5 of 11 Device No. :DSE-0002160 Prepared date: 25-Nov.-2016 Prepared by: Ya_Hui Fang

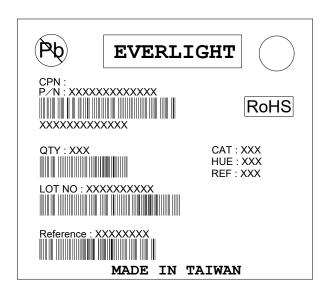


Technical Data Sheet Power Top LEDs

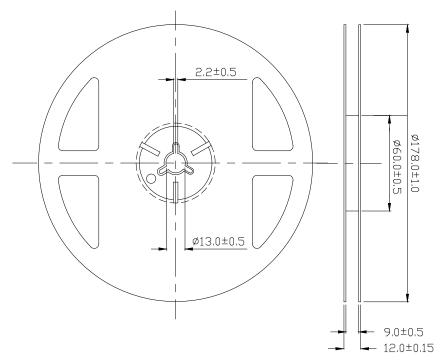
67-31A/SAC-AW1X2B9Z5/2T

Label Explanation

CAT: Luminous Intensity Rank HUE: Dom. Wavelength Rank REF: Forward Voltage Rank



Reel Dimensions



Note: The tolerances unless mentioned is ± 0.1 mm, Unit = mm

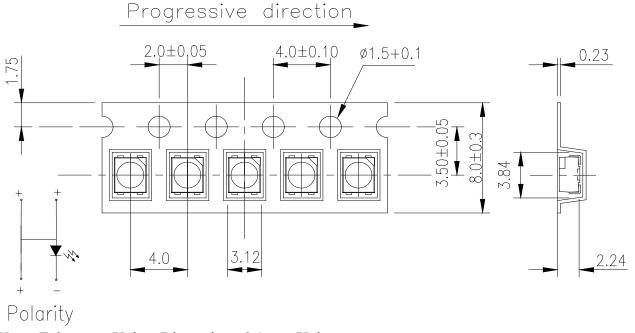
Everlight Electronics Co., Ltd. http://www.everlight.com Rev. 3 Page: 6 of 11 Device No. :DSE-0002160 Prepared date: 25-Nov.-2016 Prepared by: Ya_Hui Fang



Technical Data Sheet Power Top LEDs

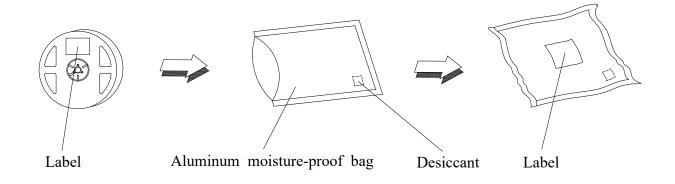
67-31A/SAC-AW1X2B9Z5/2T

Carrier Tape Dimensions: Loaded Quantity 2000 pcs Per Reel



Note: Tolerances Unless Dimension ± 0.1 mm, Unit = mm

Moisture Resistant Packaging



Everlight Electronics Co., Ltd. http://www.everlight.com Rev. 3 Page: 7 of 11 Prepared by: Ya_Hui Fang

Device No. :DSE-0002160 Prepared date: 25-Nov.-2016



Technical Data Sheet Power Top LEDs

67-31A/SAC-AW1X2B9Z5/2T

Reliability Test Items and Conditions

The reliability of products shall be satisfied with items listed below.

Confidence level: 90%

LTPD: 10%

No.	Items	Test Condition	Test Hours/Cycles	Sample Size	Ac/Re
1	Reflow Soldering	Temp.: 260°C±5°C Max. 10 sec.	6 Min.	22 PCS	0/1
2	Temperature Cycle	H : +100°C 15min ∫ 5 min L : -40°C 15min	300 Cycles	22 PCS.	0/1
3	Thermal Shock	H : +100°C 5min ∫ 10 sec L : -10°C 5min	300 Cycles	22 PCS.	0/1
4	High Temperature Storage	Temp. : 100°C	1000 Hrs.	22 PCS.	0/1
5	Low Temperature Storage	Temp. : -40°C	1000 Hrs.	22 PCS.	0/1
6	DC Operating Life	$I_F = 20 \text{ mA} / 25^{\circ}\text{C}$	1000 Hrs.	22 PCS.	0/1
7	High Temperature / High Humidity	85°C/85%RH	1000 Hrs.	22 PCS.	0/1

Everlight Electronics Co., Ltd. http://www.everlight.com Rev. 3 Page: 8 of 11 Prepared by: Ya_Hui Fang

Device No.: DSE-0002160 Prepared date: 25-Nov.-2016



Technical Data Sheet Power Top LEDs

67-31A/SAC-AW1X2B9Z5/2T

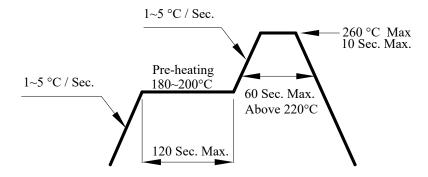
Precautions for Use

1. Over-current-proof

Customer must apply resistors for protection, otherwise slight voltage shift will cause big current change (Burn out will happen).

2. Storage

- 2.1 Do not open moisture proof bag before the products are ready to use.
- 2.2 Before opening the package: The LEDs should be kept at 30°C or less and 90%RH or less.
- 2.3 After opening the package: The LED's floor life are 168 hours under 30°C or less and 60% RH or less. If unused LEDs remain, it should be stored in moisture proof packages.
- 2.4 If the moisture absorbent material (silica gel) has faded away or the LEDs have exceeded the storage time, baking treatment should be performed using the following conditions. Baking treatment : $60\pm5^{\circ}$ C for 24 hours.
- 3. Soldering Condition
 - 3.1 Pb-free solder temperature profile



- 3.2 Reflow soldering should not be done more than two times.
- 3.3 When soldering, do not put stress on the LEDs during heating.
- 3.4 After soldering, do not warp the circuit board.

4. Soldering Iron

Each terminal is to go to the tip of soldering iron temperature less than 350°C for 3 seconds within once in less than the soldering iron capacity 25W. Leave two seconds and more intervals, and do soldering of each terminal. Be careful because the damage of the product is often started at the time of the hand solder.

Everlight Electronics Co., Ltd. http://www.everlight.com Rev. 3 Page: 9 of 11 Device No. :DSE-0002160 Prepared date: 25-Nov.-2016 Prepared by: Ya_Hui Fang

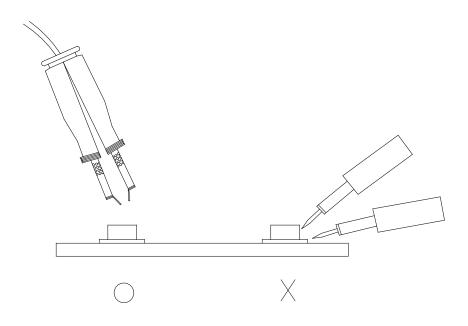


Technical Data Sheet Power Top LEDs

67-31A/SAC-AW1X2B9Z5/2T

5. Repairing

Repair should not be done after the LEDs have been soldered. When repairing is unavoidable, a double-head soldering iron should be used (as below figure). It should be confirmed beforehand whether the characteristics of the LEDs will or will not be damaged by repairing.



Everlight Electronics Co., Ltd. http://www.everlight.com Rev. 3 Page: 10 of 11

Device No. :DSE-0002160 Prepared date: 25-Nov.-2016 Prepared by: Ya_Hui Fang



Technical Data Sheet Power Top LEDs

67-31A/SAC-AW1X2B9Z5/2T

DISCLAIMER

- 1. EVERLIGHT reserves the right(s) on the adjustment of product material mix for the specification.
- 2. The product meets EVERLIGHT published specification for a period of twelve (12) months from date of shipment.
- 3. The graphs shown in this datasheet are representing typical data only and do not show guaranteed values.
- 4. When using this product, please observe the absolute maximum ratings and the instructions for using outlined in these specification sheets. EVERLIGHT assumes no responsibility for any damage resulting from the use of the product which does not comply with the absolute maximum ratings and the instructions included in these specification sheets.
- 5. These specification sheets include materials protected under copyright of EVERLIGHT. Reproduction in any form is prohibited without obtaining EVERLIGHT's prior consent.
- 6. This product is not intended to be used for military, aircraft, automotive, medical, life sustaining or life saving applications or any other application which can result in human injury or death. Please contact authorized Everlight sales agent for special application request.

EVERLIGHT ELECTRONICS CO., LTD.

Office: No 25, Lane 76, Sec 3, Chung Yang Rd,

Tucheng, Taipei 236, Taiwan, R.O.C

Tel: 886-2-2267-2000, 2267-9936

Fax: 886-2267-6244, 2267-6189, 2267-6306

http://www.everlight.com

Everlight Electronics Co., Ltd. http://www.everlight.com Rev. 3 Page: 11 of 11 Device No. :DSE-0002160 Prepared date: 25-Nov.-2016 Prepared by: Ya_Hui Fang