

DATASHEET

Top view LEDs 67-22/R6BHC-B07/2T



Features

- . P-LCC-4 package
- . Optical indicator
- . Colorless clear window
- . Ideal for backlight and light pipe application
- . Inter reflector
- . Wide viewing angle
- . Suitable for vapor-phase reflow.
- . Computable with automatic placement equipment
- . Available on tape and reel (8mm Tape)
- . Pb-free
- . The product itself will remain within RoHS compliant version

Applications

- . Telecommunication: indicator and backlighting in telephone and fax
- . Flat backlight for LCD's, switches and symbols
- . Light pipe application
- . General use



Device Selection Guide

Chip Materials		Emitted Color	Resin Color	
R6	AlGaInP	Brilliant Red	Water clear	
ВН	InGaN	Blue	Water clear	

Absolute Maximum Ratings (Ta=25℃)

Parameter	Symbol		Rating	Unit
Reverse Voltage	V _R		5	V
Forward Current	lF	R6 BH	50 25	mA
Peak Forward Current	Ifp	R6 BH	100 100	mA
Power Dissipation	Pd	R6 BH	120 95	mW
Operating Temperature	Topr		-40 ~ +85	$^{\circ}$
Storage Temperature	Tstg		-40 ~ +90	$^{\circ}\mathbb{C}$
Soldering Temperature T _{sol}		Reflow Soldering : 260 $^{\circ}\mathbb{C}$ for 10 sec. Hand Soldering : 350 $^{\circ}\mathbb{C}$ for 3 sec.		



Electro-Optical Characteristics (Ta=25°C)

Parameter	Symbol		Min.	Тур.	Max.	Unit	Condition
Luminous Intensity	Iv	R6	90		225	mcd	
Luminous Intensity		ВН	90		225		
Viewing Angle	26	91/2		120		deg	
Dools Wayalan oth	2	R6		632		nm	I _F =20mA
Peak Wavelength	λр	ВН		468			
Dominant Wayalan ath	2.1	R6	621		631	nm	
Dominant Wavelength	λd	ВН	466.5		471.5		
Smootman Dodiction Dondwidth	Δλ	R6		20		nm	
Spectrum Radiation Bandwidth		ВН		25			
Formyoud Waltons	V _F	R6	1.75		2.35	V	
Forward Voltage		ВН	2.9		3.7		
Reverse Current	I_R				10	μΑ	V _R =5V

Note:

- 1. Tolerance of Luminous Intensity: ±11%
- 2. Tolerance of Dominant Wavelength: ±1nm
- 3. Tolerance of Forward Voltage: ±0.1V



Bin Range of Luminous Intensity

Symbol	Bin Code	Min.	Max.	Unit	Condition
	Q2	90	112	mcd	I _F =20mA
D.6	R1	112	140		
R6	R2	140	180		
	S1	180	225		
	Q2	90	112		
DII	R1	112	140		
BH	R2	140	180		
	S1	180	225		

Bin Range of Dominant Wavelength

Symbol	Bin Code	Min.	Max.	Unit	Condition
R6	FF1	621	626	nm	I _F =20mA
	FF2	626	631		
ВН		466.5	471.5		

Bin Range of Forward Voltage

Chip	Bin Code	Min.	Max.	Unit	Condition
	0	1.75	1.95	V	I _F =20mA
R6	1	1.95	2.15		
	2	2.15	2.35		
	11	2.90	3.10		
ВН	12	3.10	3.30		
DΠ	13	3.30	3.50		
	14	3.50	3.70		

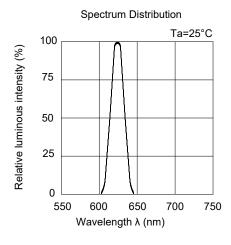
^{1.} Tolerance of Luminous Intensity: ±11%

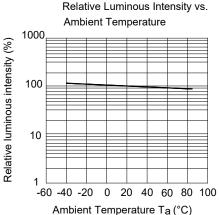
^{2.} Tolerance of Dominant Wavelength: ±1nm

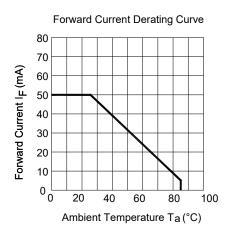
^{3.} Tolerance of Forward Voltage: ±0.1V

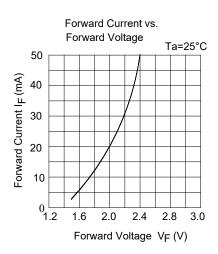


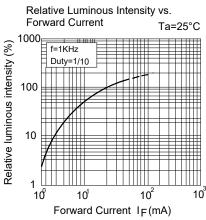
Typical Electro-Optical Characteristics Curve (R6)

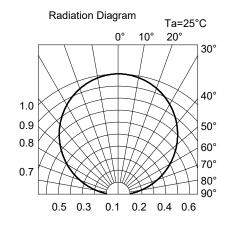






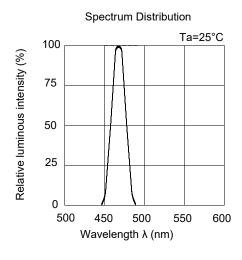


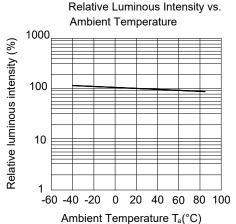


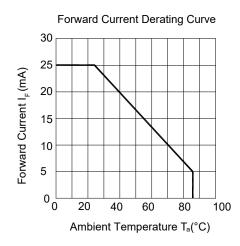


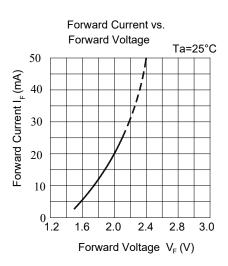


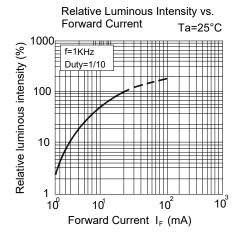
Typical Electro-Optical Characteristics Curves (BH)

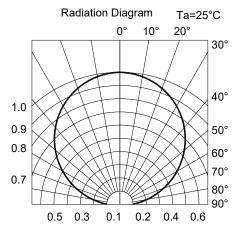




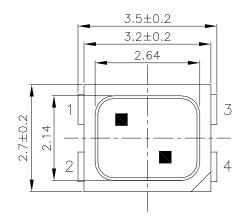


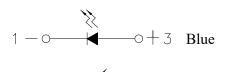


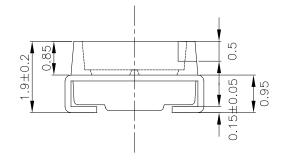


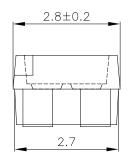


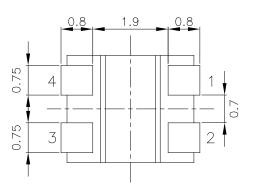
Package Dimension

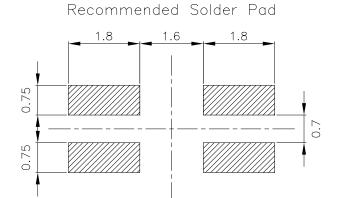












Note: Tolerances unless mentioned ±0.1mm. Unit = mm



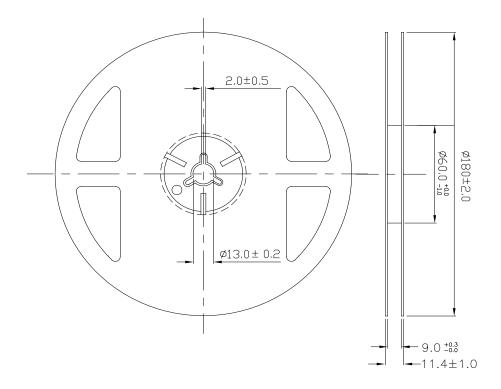
Moisture Resistant Packing Materials

Label Explanation

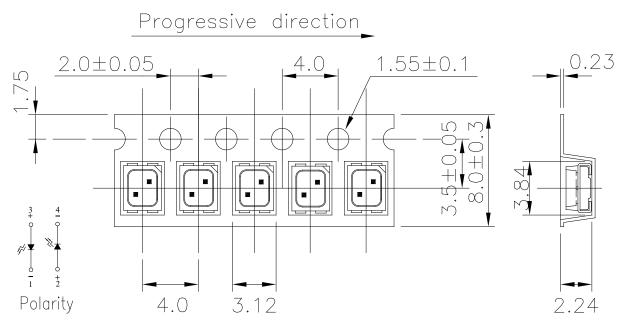


- CPN: Customer's Product Number
- P/N: Product Number
- · QTY: Packing Quantity
- CAT: Luminous Intensity Rank
- HUE: Dom. Wavelength Rank
- REF: Forward Voltage Rank
- · LOT No: Lot Number

Reel Dimensions

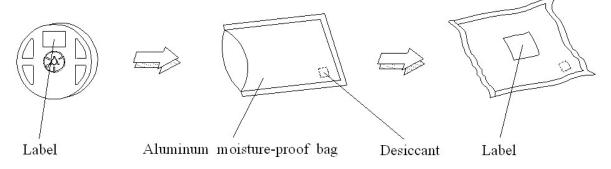


Carrier Tape Dimensions: Loaded Quantity 2000 pcs Per Reel



Note: Tolerances unless mentioned ±0.1mm. Unit = mm

Moisture Resistant Packing Process



Note: Tolerances unless mentioned ±0.1mm. Unit = mm

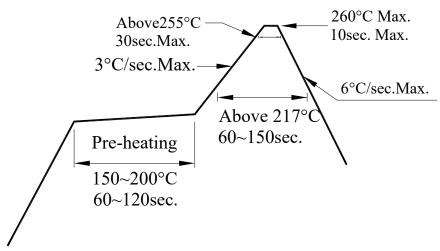
Precautions for Use

1. Over-current-proof

Customer must apply resistors for protection, otherwise slight voltage shift will cause big current change (Burn out will happen).

- 2. Storage
 - 2.1 Do not open moisture proof bag before the products are ready to use.
 - 2.2 Before opening the package, the LEDs should be kept at 30°C or less and 90%RH or less.
 - 2.3 After opening the package: The LED's floor life are 168 hours under 30℃ or less and 60% RH or less. If unused LEDs remain, it should be stored in moisture proof packages.
- 2.4 If the moisture absorbent material (silica gel) has faded away or the LEDs have exceeded the storage time, baking treatment should be performed using the following conditions.

 Baking treatment: 60±5°C for 24 hours.
- 3. Soldering Condition
 - 3.1 Pb-free solder temperature profile



- 3.2 Reflow soldering should not be done more than two times.
- 3.3 When soldering, do not put stress on the LEDs during heating.
- 3.4 After soldering, do not warp the circuit board.

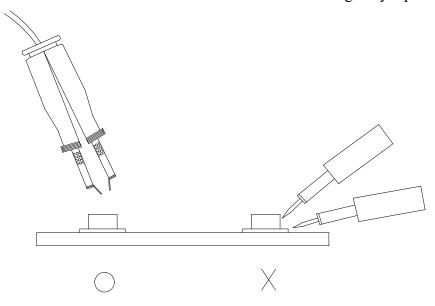


4. Soldering Iron

Each terminal is to go to the tip of soldering iron temperature less than 350°C for 3 seconds within once in less than the soldering iron capacity 25W. Leave two seconds and more intervals, and do soldering of each terminal. Be careful because the damage of the product is often started at the time of the hand solder.

5. Repairing

Repair should not be done after the LEDs have been soldered. When repairing is unavoidable, a double-head soldering iron should be used (as below figure). It should be confirmed beforehand whether the characteristics of the LEDs will or will not be damaged by repairing.





DISCLAIMER

- 1. EVERLIGHT reserves the right(s) on the adjustment of product material mix for the specification.
- 2. The product meets EVERLIGHT published specification for a period of twelve (12) months from date of shipment.
- 3. The graphs shown in this datasheet are representing typical data only and do not show guaranteed values.
- 4. When using this product, please observe the absolute maximum ratings and the instructions for using outlined in these specification sheets. EVERLIGHT assumes no responsibility for any damage resulting from the use of the product which does not comply with the absolute maximum ratings and the instructions included in these specification sheets.
- 5. These specification sheets include materials protected under copyright of EVERLIGHT. Reproduction in any form is prohibited without obtaining EVERLIGHT's prior consent.
- 6. This product is not intended to be used for military, aircraft, automotive, medical, life sustaining or life saving applications or any other application which can result in human injury or death.

 Please contact authorized Everlight sales agent for special application request.