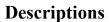


Technical Data Sheet Side View SMD LEDs

57-21SYGC/S530-E3/TR8

Features

- Fluorescence Type
- High Luminous Intensity
- High Efficiency
- Pb-free.
- The product itself will remain with RoHS compliant version



The 57-21 series is available in soft orange, green, blue and yellow. Due to the package design, the LED has wide viewing angle and optimized light coupling by inter reflector. This feature makes ideal for light pipe application. The low current requirement makes this device ideal for portable equipment or any other application where power is at a premium.



- OA Equipment
- Backlighting of Full Color LCD
- Automotive Equipment
- Replacement of Conventional Light **Bulbs** and Fluorescent Lamps

Device Selection Guide

Chip		
Material	Emitted Color	Lens Color
AlGaInP	Brilliant Yellow Green	Water Clear



Everlight Electronics Co., Ltd.

Device No. :DSE-0000584

http://www.everlight.com

Date:23-Nov.-2016

Rev. 3

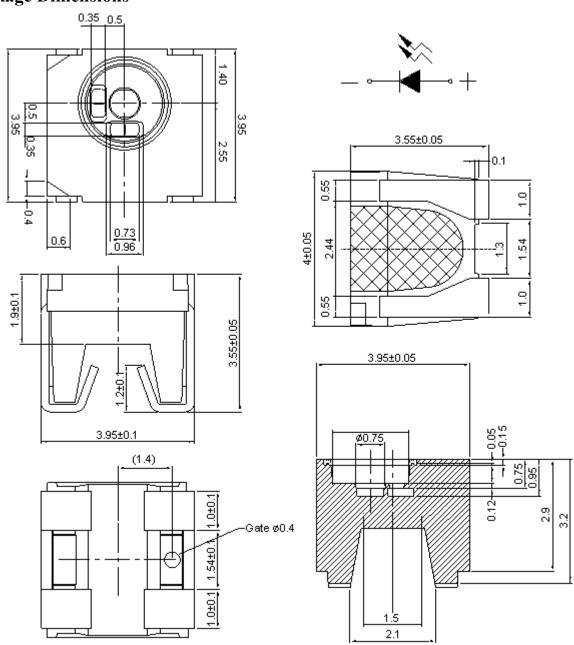
Page: 1 of 10



Technical Data Sheet Side View SMD LEDs

57-21SYGC/S530-E3/TR8

Package Dimensions



Note: The tolerances unless mentioned is ± 0.1 mm, Unit = mm

Everlight Electronics Co., Ltd.

Device No.: DSE-0000584

http://www.everlight.com

Date:23-Nov.-2016

Rev. 3

Page: 2 of 10



Technical Data Sheet Side View SMD LEDs

57-21SYGC/S530-E3/TR8

Absolute Maximum Ratings (Ta=25°C)

Parameter	Symbol	Rating	Unit
Reverse Voltage	V_R	5	V
Forward Current	I F	25	mA
Operating Temperature	Topr	-40 ~ +85	$^{\circ}\! \mathbb{C}$
Storage Temperature	Tstg	-40 ~ +100	$^{\circ}\! \mathbb{C}$
Electrostatic Discharge(HBM)	ESD	2000	V
Power Dissipation	Pd	60	mW
Peak Forward Current (Duty 1/10 @1KHz)	Ifp	60	mA
Soldering Temperature	Tsol	Reflow Soldering: 260 °C for 10 sec Hand Soldering: 350 °C for 3 sec	

Everlight Electronics Co., Ltd.

Device No.: DSE-0000584

http://www.everlight.com

Date:23-Nov.-2016

Rev. 3

Page: 3 of 10



Technical Data Sheet Side View SMD LEDs

57-21SYGC/S530-E3/TR8

Electro-Optical Characteristics (Ta=25°C)

Parameter	Symbol	Min.	Тур.	Max.	Unit	Condition
Luminous Intensity	Iv	32	51		mcd	I _F =20mA
Viewing Angle	2 \theta 1/2		120		deg	I _F =20mA
Peak Wavelength	λр		575		nm	I _F =20mA
Dominant Wavelength	λd		573		nm	I _F =20mA
Spectrum Radiation Bandwidth	Δλ		20		nm	I _F =20mA
Forward Voltage	VF	1.7	2.0	2.4	V	I _F =20mA
Reverse Current	Ir			10	μΑ	VR=5V

Note:

1. Tolerance of Luminous Intensity: ±11%

2. Tolerance of Dominant Wavelength: ±1nm

3. Tolerance of Forward Voltage: $\pm 0.1V$

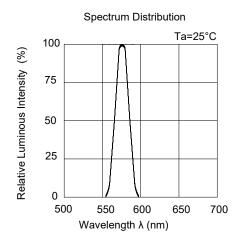
Device No.: DSE-0000584

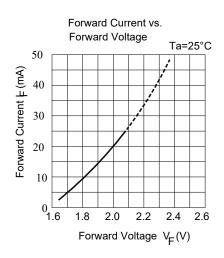


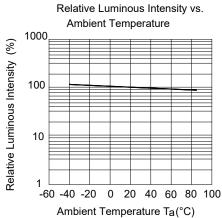
Technical Data Sheet Side View SMD LEDs

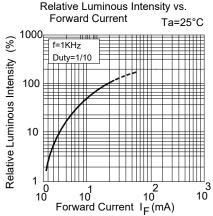
57-21SYGC/S530-E3/TR8

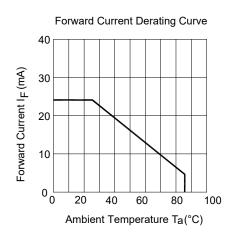
Typical Electro-Optical Characteristics Curves

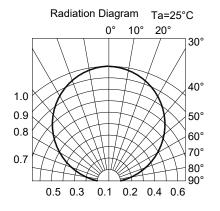












Everlight Electronics Co., Ltd.

Device No.: DSE-0000584

http://www.everlight.com

Date:23-Nov.-2016

Rev. 3

Page: 5 of 10



Technical Data Sheet Side View SMD LEDs

57-21SYGC/S530-E3/TR8

Label Explanation

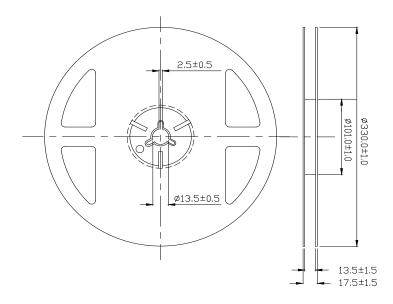
CAT: Luminous Intensity Rank

HUE: Dom. Wavelength Rank

REF: Forward Voltage Rank



Reel Dimensions



Note: The tolerances unless mentioned is ± 0.1 mm, Unit = mm

Everlight Electronics Co., Ltd.

Device No.: DSE-0000584

http://www.everlight.com

Date:23-Nov.-2016

Rev. 3

Page: 6 of 10

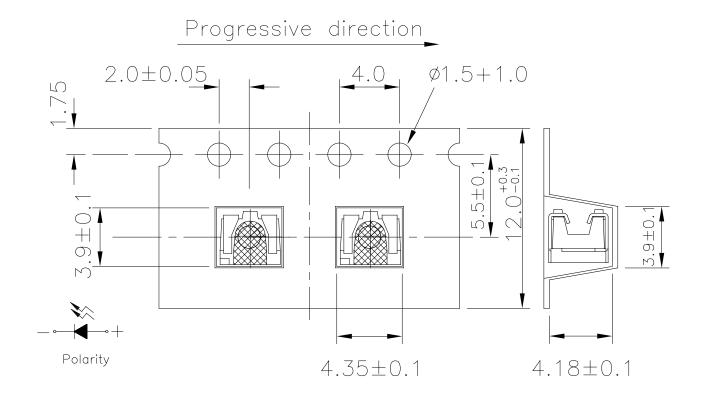


Technical Data Sheet

Side View SMD LEDs

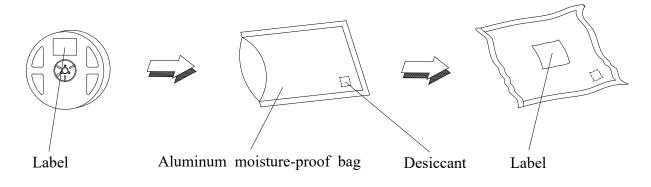
57-21SYGC/S530-E3/TR8

Carrier Tape Dimensions: Loaded Quantity 2000 pcs Per Reel.



Note: The tolerances unless mentioned is ± 0.1 mm, Unit = mm

Moisture Resistant Packaging



Everlight Electronics Co., Ltd.

Device No.: DSE-0000584

http://www.everlight.com

Date:23-Nov.-2016

Rev. 3

Page: 7 of 10

Technical Data Sheet Side View SMD LEDs

57-21SYGC/S530-E3/TR8

Reliability Test Items and Conditions

The reliability of products shall be satisfied with items listed below.

Confidence level: 90%

LTPD: 10%

No.	Items	Test Condition	Test Hours/Cycles	Sample Size	Ac/Re
1	Reflow Soldering	Temp. : 260°C±5°C Min. 5sec.	6 min	22 PCS.	0/1
2	Temperature Cycle	$H: +100^{\circ}\mathbb{C}$ 15min $\int 5 \text{ min}$ $L: -40^{\circ}\mathbb{C}$ 15min	300 Cycles	22 PCS.	0/1
3	Thermal Shock	$H: +100^{\circ}\mathbb{C}$ 5min $\int 10 \sec L: -10^{\circ}\mathbb{C}$ 5min	300 Cycles	22 PCS.	0/1
4	High Temperature Storage	Temp. : 100°℃	1000 Hrs.	22 PCS.	0/1
5	Low Temperature Storage	Temp. : -40°C	1000 Hrs.	22 PCS.	0/1
6	DC Operating Life	I _F = 20 mA	1000 Hrs.	22 PCS.	0/1
7	High Temperature / High Humidity	85°C / 85%RH	1000 Hrs.	22 PCS.	0/1

Everlight Electronics Co., Ltd.

Device No.: DSE-0000584

http://www.everlight.com

Date:23-Nov.-2016

Rev. 3

Page: 8 of 10



Technical Data Sheet Side View SMD LEDs

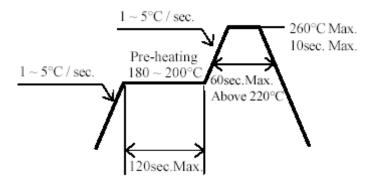
57-21SYGC/S530-E3/TR8

Precautions For Use

1. Over-current-proof

Customer must apply resistors for protection, otherwise slight voltage shift will cause big current change (Burn out will happen).

- 2. Storage
- 2.1 Do not open moisture proof bag before the products are ready to use.
- 2.2 Before opening the package: The LEDs should be kept at 30°C or less and 90%RH or less.
- 2.3 After opening the package: The LED's floor life is 1 year under 30 deg C or less and 60% RH or less. If unused LEDs remain, it should be stored in moisture proof packages.
- 2.4 If the moisture absorbent material (silica gel) has faded away or the LEDs have exceeded the storage time, baking treatment should be performed using the following conditions. Baking treatment : $60\pm5^{\circ}$ C for 24 hours.
- 3. Soldering Condition
- 3.1 Pb-free solder temperature profile



- 3.2 Reflow soldering should not be done more than two times.
- 3.3 When soldering, do not put stress on the LEDs during heating.
- 3.4 After soldering, do not warp the circuit board.

Everlight Electronics Co., Ltd.

Device No. :DSE-0000584

http://www.everlight.com

Date:23-Nov.-2016

Rev. 3

Page: 9 of 10



Technical Data Sheet Side View SMD LEDs

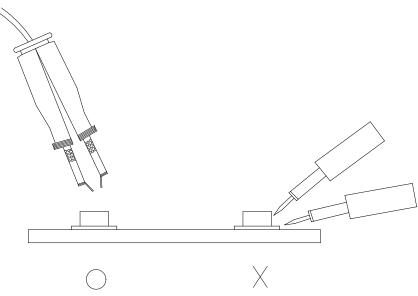
57-21SYGC/S530-E3/TR8

4. Soldering Iron

Each terminal is to go to the tip of soldering iron temperature less than 350°C for 3 seconds within once in less than the soldering iron capacity 25W. Leave two seconds and more intervals, and do soldering of each terminal. Be careful because the damage of the product is often started at the time of the hand solder.

5. Repairing

Repair should not be done after the LEDs have been soldered. When repairing is unavoidable, a double-head soldering iron should be used (as below figure). It should be confirmed beforehand whether the characteristics of the LEDs will or will not be damaged by repairing.



Everlight Electronics Co., Ltd.

Device No.: DSE-0000584

http://www.everlight.com

Date:23-Nov.-2016

Rev. 3

Page: 10 of 10



Technical Data Sheet Side View SMD LEDs

57-21SYGC/S530-E3/TR8

DISCLAIMER

- EVERLIGHT reserves the right(s) on the adjustment of product material mix for the specification. 1.
- 2. The product meets EVERLIGHT published specification for a period of twelve (12) months from date of shipment.
- The graphs shown in this datasheet are representing typical data only and do not show guaranteed 3. values.
- When using this product, please observe the absolute maximum ratings and the instructions for using 4. outlined in these specification sheets. EVERLIGHT assumes no responsibility for any damage resulting from the use of the product which does not comply with the absolute maximum ratings and the instructions included in these specification sheets.
- 5. These specification sheets include materials protected under copyright of EVERLIGHT. Reproduction in any form is prohibited without obtaining EVERLIGHT's prior consent.
- This product is not intended to be used for military, aircraft, automotive, medical, life sustaining or 6. life saving applications or any other application which can result in human injury or death. Please contact authorized Everlight sales agent for special application request.

EVERLIGHT ELECTRONICS CO., LTD.

Office: No 25, Lane 76, Sec 3, Chung Yang Rd,

Tucheng, Taipei 236, Taiwan, R.O.C

Tel: 886-2-2267-2000, 2267-9936

Fax: 886-2267-6244, 2267-6189, 2267-6306

http://www.everlight.com

Everlight Electronics Co., Ltd. http://www.everlight.com Rev. 3 Page: 11 of 10 Device No.: DSE-0000584 Date:23-Nov.-2016 Prepared by:Ryan Chen