
RD **%F SERIES "D" SUB RANGE WITH FERRITE**

General

RD%F Series connectors are a new derivative of our D Sub Range. These connectors are fitted with an inner Ferrite core provided for protection from EMI. These

are available in 9, 15, and 25 positions. (The 15 contact version is only available with female contacts).



Features

- 1. The Ferrite effectively attenuates conduction noise.
- Same installation dimensions and printed circuit board size as the conventional RD*D series connectors.

Application

Communications equipment modems, and various electronic equipment including computers and

peripheral equipment, control devices, etc.

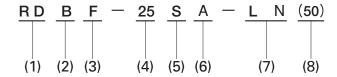
Electrical and Environmental

Electrical and Environmental Characteristics			
Current capacity	3A		
Rated voltage	100V AC		
Insulation resistance	1MΩ min. at 500V DC		
Contact resistance	25mΩ max. at 100mA DC		
Withstand voltage	1250Vrms AC for 1 minute		

Item Material Finish				
Shell	Steel	Nickel plating		
Insulator	PBT*	Black		
Contacts	Phosphor bronze	Nickel plating + selective gold plating		

%UI94V-0

Ordering Informations



(1) Series nameRD: D-sub Right Angle type

- (2) Shell size: E, A, B
- (3) F: Ferrite added
- (4) No. of pins: 9, 15, 25
- (5) Type of Contacts
 - P: Pin Connectors
 - S: Socket Connector
- (6) Mounting Configuration (Shape of ground terminal)

Blank: M3×0.5

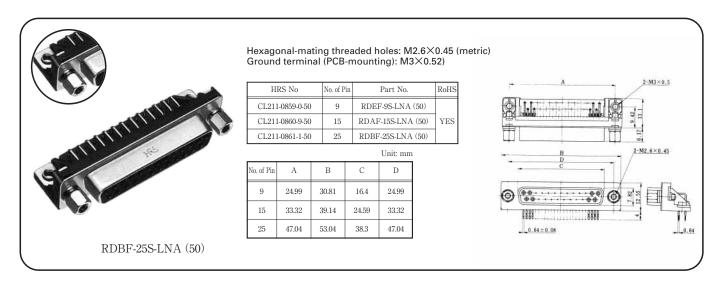
A: ϕ 3.2 Through Hole

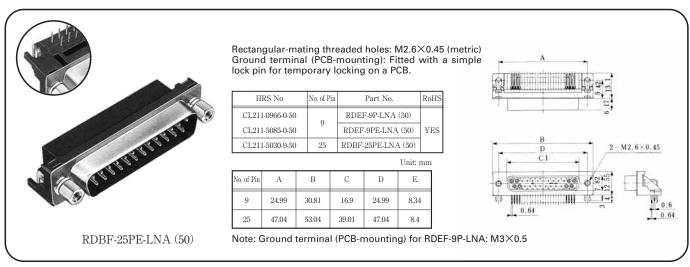
E: Snap-Lock PCB Grounding Insert

(7) Locking Configuration

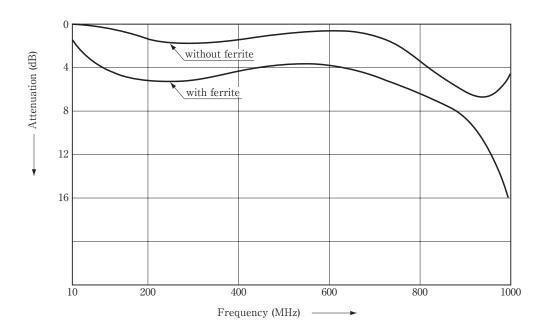
RS-232 | LNA :M2.6×0.45 Insert | LNA(4-40):No.4-40UNC-2B

(8) Specification contents

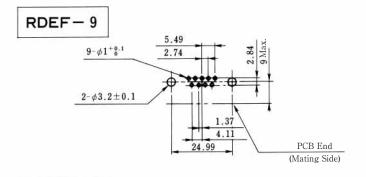


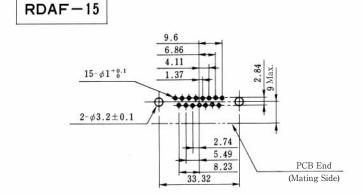


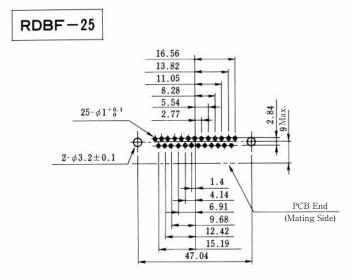
Characteristics of Attenuation



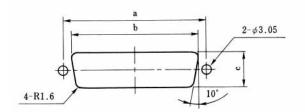
PCB Mounting Pattern (mm)







Mounting Cutout



Unit: mn					
Shell Size	a	b	c		
Е	24.99	20.2	11.5		
А	33.32	28.6	11.5		
В	47.04	42.5	11.5		