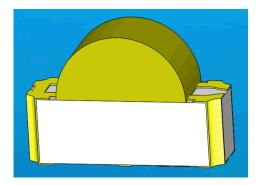
DATASHEET

SMD • B 12-22/R6T3D-C30/2C



Features

- Package in 8mm tape on 7["] diameter reel.
- Compatible with automatic placement equipment.
- Compatible with infrared and vapor phase reflow solder process.
- Mulit-color type.
- Pb-free.
- The product itself will remain within RoHS compliant version.

Description

- The 12-22 SMD LED is much smaller than lead frame type components, thus enable smaller board size, higher packing density, reduced storage space and finally smaller equipment to be obtained.
- Besides, lightweight makes them ideal for miniature applications. etc.

Applications

- Backlighting in dashboard and switch.
- Telecommunication: indicator and backlighting in telephone and fax.
- Flat backlight for LCD, switch and symbol.
- General use.

1 Copyright © 2010, Everlight All Rights Reserved. Release Date : 6June. Issue No:DSE-0009168 Rev.2

EVERLIGHT

Device Selection Guide

Code	Chip Materials	Emitted Color	Resin Color	
R6	AlGaInP	Brilliant Red	Valley, Diffused	
Т3	InGaN	Pure White	- Yellow Diffused	

Absolute Maximum Ratings (Ta=25)

Parameter	Symbol	Code	Rating	Unit
Reverse Voltage	V _R		5	V
E	l _F	R6	25	mA
Forward Current		ТЗ	10	mA
peak Forward Current	I _{FP}	R6	60	
(Duty 1/10 @1KHz)		ТЗ	100	— mA
		R6	60	
Power Dissipation	Pd	Т3	40	— mW
Electrostatic Discharge	ESD _{HBM}	R6 T3	2000 150	V
Operating Temperature	T _{opr}		-40 ~ +85	
Storage Temperature	Tstg		-40 ~ +90	
Soldering Temperature	Tsol		Reflow Soldering : 26 Hand Soldering : 350	

Electro-Optical Characteristics (Ta=25)

Parameter	Symbol	Code	Min.	Тур.	Max.	Unit	Condition
		R6	18.0		45.0	- mcd	
Luminous Intensity	lv	Т3	57.0		112.0	mou	
Viewing Angle	2θ _{1/2}			130		deg	_
Dock Wayalangth	n	R6		632		nm	-
Peak Wavelength	р	Т3				nm	
Dominant	d	R6		624		nm	I _F =5mA
Wavelength	u	Т3				nm	
Spectrum Radiation		R6		20	- 1	nm	_
Bandwidth		Т3	-			nm	
Forward Voltage	V _F	R6	1.70		2.20	- V	-
		Т3	2.50		3.20		
Reverse Current	I _R	R6			10	μA	V _R =5V
		Т3			50	μΑ	V _R =5V

Note:

Tolerance of Luminous Intensity: ±11%

Bin Range of Luminous Intensity R6

Bin Code	Min.	Max.	Unit	Condition
M1	18.0	22.5		
M2	22.5	28.5		
N1	28.5	36.0	mcd	I _F =5mA
N2	36.0	45.0		

Bin Range of Luminous Intensity Т3

Bin Code	Min.	Max.	Unit	Condition
P2	57.0	72.0		
Q1	72.0	90.0	mcd	I _F =5mA
Q1 Q2	90.0	112.0		
Notes: Tolerance	of Luminous Intensity	7 ±11%		



Chromaticity Coordinates Specifications for Bin Grading

Bin Code	CIE_x	CIE_y	Condition
1 -	0.274	0.226	
	0.274	0.258	
	0.294	0.286	
	0.294	0.254	
	0.274	0.258	
2 -	0.274	0.291	
2	0.294	0.319	
_	0.294	0.286	
	0.294	0.254	
3 -	0.294	0.286	
5	0.314	0.315	
	0.314	0.282	
	0.294	0.286	– I _F =5mA
4 -	0.294	0.319	
4	0.314	0.347	
	0.314	0.315	
	0.314	0.282	
5 -	0.314	0.315	
5 -	0.334	0.343	
_	0.334	0.311	
	0.314	0.315	
6 -	0.314	0.347	
0 -	0.334	0.376	
	0.334	0.343	

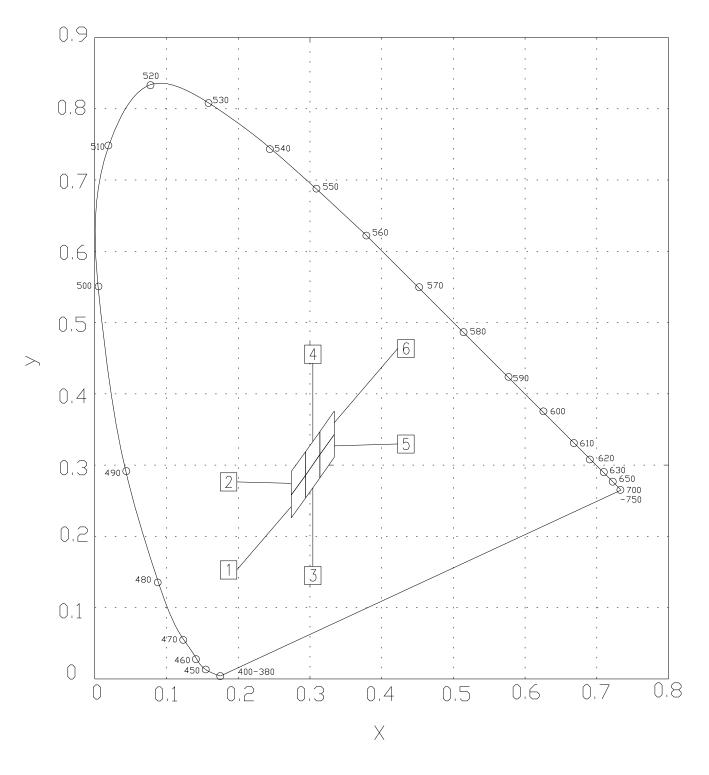
Notes:

1. The C.I.E. 1931 chromaticity diagram (Tolerance ± 0.01).

2. The products are sensitive to static electricity and care must be fully taken when handling products.

EVERLIGHT

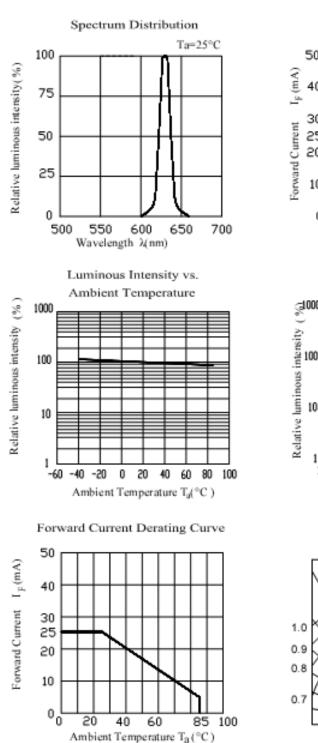
CIE Chromaticity Diagram

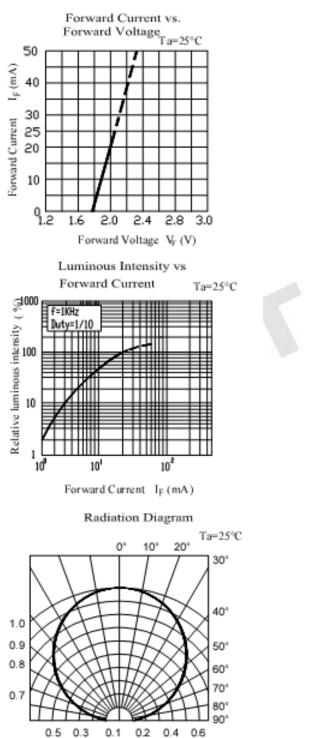


LifecyclePhase: Approved

Typical Electro-Optical Characteristics Curves



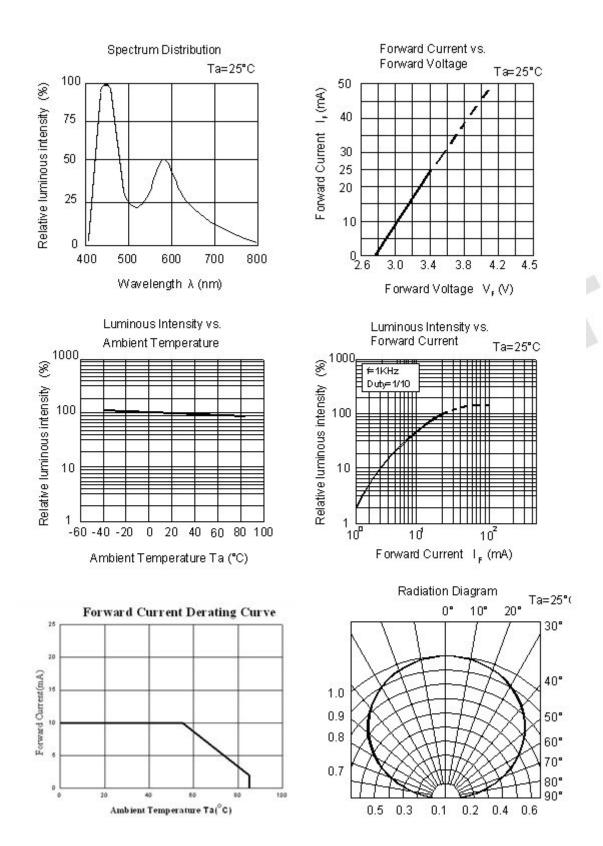




EVERLIGHT

Typical Electro-Optical Characteristics Curves

Т3



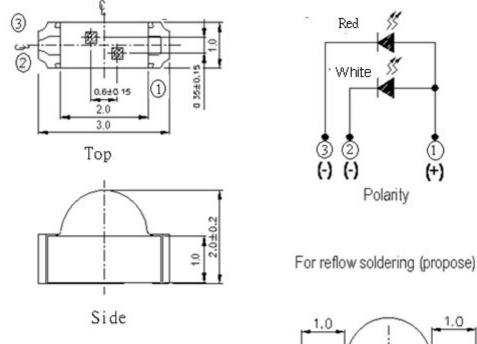
Copyright © 2010, Everlight All Rights Reserved. Release Date : 6June. Issue No: DSE-0009168 Rev.2

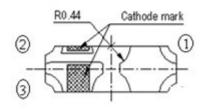
LifecyclePhase: Approved

R

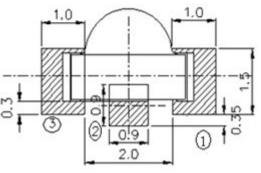
Expired Period: Forever

Package Outline Dimensions





Bottom



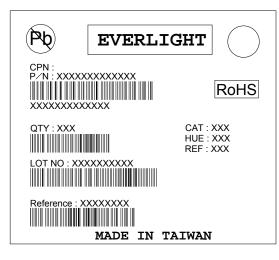
Polarity

Suggested pad dimension is just for reference only.~ Please modify the pad dimension based on individual need.+

Note: Tolerances unless mentioned ±0.1mm. Unit = mm

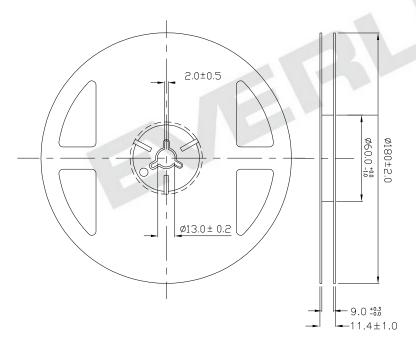
Moisture Resistant Packing Materials

Label Explanation



- CPN: Customer's Product Number
- P/N: Product Number
- QTY: Packing Quantity
- CAT: Luminous Intensity Rank
- HUE: Chromaticity Coordinates & Dom. Wavelength Rank
- REF: Forward Voltage Rank
- LOT No: Lot Number

Reel Dimensions



Note: The tolerances unless mentioned is ± 0.1 mm ,Unit = mm

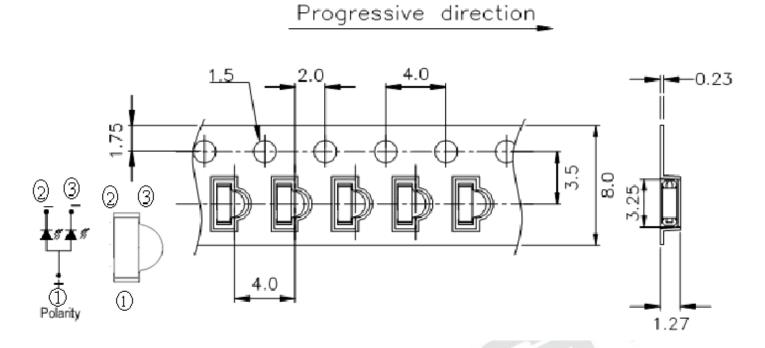
R 10 Copyright © 2010, Everlight All Rights Reserved. Release Date : 6June. Issue No: DSE-0009168 Rev.2 WWW.everlight.com

LifecyclePhase: Approved

Expired Period: Forever



Carrier Tape Dimensions: Loaded quantity 2000 PCS per reel



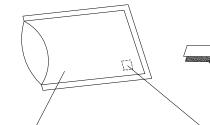
Note: The tolerances unless mentioned is ± 0.1 mm, Unit = mm

Moisture Resistant Packaging

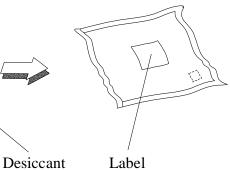


Label





Aluminum moisture-proof bag



Label



Precautions For Use

1. Over-current-proof

Customer must apply resistors for protection, otherwise slight voltage shift will cause big current change (Burn out will happen).

2. Storage

2.1 Do not open moisture proof bag before the products are ready to use.

2.2 Before opening the package: The LEDs should be kept at 30 or less and 90%RH or less.

2.3 After opening the package: The LED's floor life is 1 year under 30 or less and 60% RH or less.

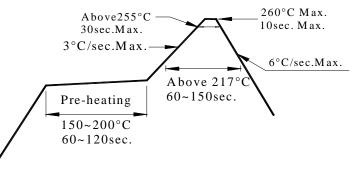
If unused LEDs remain, it should be stored in moisture proof packages.

2.4 If the moisture absorbent material (silica gel) has faded away or the LEDs have exceeded the storage time, baking treatment should be performed using the following conditions.

Baking treatment : 60±5 for 24 hours.

3. Soldering Condition

3.1 Pb-free solder temperature profile



3.2 Reflow soldering should not be done more than two times.

3.3 When soldering, do not put stress on the LEDs during heating.

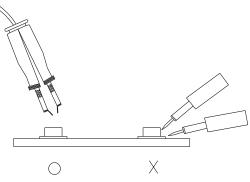
3.4 After soldering, do not warp the circuit board.

4.Soldering Iron

Each terminal is to go to the tip of soldering iron temperature less than 350 for 3 seconds within once in less than the soldering iron capacity 25W. Leave two seconds and more intervals, and do soldering of each terminal. Be careful because the damage of the product is often started at the time of the hand solder.

5.Repairing

Repair should not be done after the LEDs have been soldered. When repairing is unavoidable, a double-head soldering iron should be used (as below figure). It should be confirmed beforehand whether the characteristics of the LEDs will or will not be damaged by repairing.





Application Restrictions

High reliability applications such as military/aerospace, automotive safety/security systems, and medical equipment may require different product. If you have any concerns, please contact Everlight before using this product in your application. This specification guarantees the quality and performance of the product as an individual component. Do not use this product beyond the specification described in this document.

13 Copyright © 2010, Everlight All Rights Reserved. Release Date : 6June. Issue No: DSE-0009168 Rev.2

LifecyclePhase: Approved