

DATASHEET


ELCH07-NB2025J5J7283910-F3H

Received
■ MASS PRODUCTION
□ PRELIMINARY
□ CUSTOMER DESIGN
DEVICE NO.: DHE-0003014
PAGE: 13

Revised record							
REV.	DESCRIPTION	RELEASE DATE					
1	New spec	Feb.05.2016					
2	For ECR*55269 add Page.13 DISCLAIMER	Dec.20.2016					
3	For ECR*61076 Change Page.3 Junction Temperature 125->145	Nov.13.2017					



ELCH07-NB2025J5J7283910-F3H



Features

- Feature of the device: small package with high efficiency
- Typical luminous flux@ 1A: 210 lm
- Optical efficiency@1A: 61.7 lm/W
- ESD protection (according to JEDEC 3b) (HBM air or contact discharge)up to 8KV
- Binning Parameters: Brightness, Forward Voltage and Chromaticity
- Grouping parameter: total luminous flux, color coordinates.
- RoHS compliant & Pb free.
- Compliance with EU REACH
- Compliance Halogen Free (Br<900 ppm, CI<900ppm, Br+CI<1500 ppm)

Applications

- Mobile Phone Camera Flash(Camera flash light /strobe light for mobile devices)
- Torch light for DV(Digital Video) application
- Indoor lighting applications
- Signal and symbol luminaries for orientation maker lights (e.g. steps, exit ways, etc.)
- TFT backlighting
- Exterior and interior illumination applications
- Decorative and Entertainment Lighting
- Exterior and interior automotive illumination



Device Selection Guide

Chip Materials	Emitted Color
InGaN	Warm White

Absolute Maximum Ratings

Parameter	Symbol	Rating	Unit
DC Forward Current (Torch Mode)	I_{F}	350	mA
Peak Pulse Current (400 ms on / 3600 ms off / 30000 cycle)	IPulse	1200	mA
ESD Resistance (JEDEC 3b)	V_{B}	8000	V
Reverse Voltage	V_R	Note 1	V
Junction Temperature	$T_{\rm j}$	145	$^{\circ}\mathbb{C}$
Operating Temperature	Topr	-40 ~ +85	°C
Storage Temperature	TStg	-40 ~ +100	$^{\circ}\! C$
Soldering Temperature	TSol	260	$^{\circ}$ C
Allowable Reflow Cycles	n/a	2	Cycles
Substrate Temperature	T_s	$70(I_F=1000mA)$	$^{\circ}\mathbb{C}$
Viewing Angle ₍₂₎	$2 heta_{1/2}$	120	Deg
Power Dissipation (Pulse Mode)	P_d	4.74	W

- 1. The CHIN series LEDs are not designed for reverse bias used.
- 2. View angle measurement tolerance $\pm 5^{\circ}$
- 3. Avoid operating CHIN series LEDs at maximum operating temperature exceed 1 hour.
- **4.** All specification are assured by reliability test for 1000hr, IV degradation less than 30%.
- 5. All reliability items are tested under good thermal management with 1.0x 1.0 cm² MCPCB.
- **6.** Peak pulse current shall be applied under conditions as max duration time 400 ms and max duty cycle 10%
- 7. Operate LED component at maximum rating conditions continuously will cause possible permanent damage and de-rating parameters. Exercise multiple maximum rating parameters simultaneously should not be allowed. When maximum rating parameters are applied over a long period will result potential reliability issue.



JEDEC Moisture Sensitivity

Floor Life Level			Soak Requirements Standard		
Level	Time (hours) Conditions		Time (hours)	Conditions	
1	Unlimited	≤30°C / 85% RH	168 (+5/-0)	85°C / 85% RH	

Electro-Optical Characteristics (Ts=25°C)

Parameter	Symbol	Min.	Тур.	Max.	Unit	Condition
Luminous Flux ₍₁₎	Iv	180	210		lm	
Forward Voltage ₍₂₎₍₃₎	V_{F}	2.85		3.95	V	$I_F = 1000 \text{mA}$
Color Temperature	CCT	2000		2500	K	

Forward Voltage Binning

Bin	Symbol	Min.	Тур.	Max.	Unit	Condition
2832	V_{F}	2.85		3.25		
3235	V_{F}	3.25		3.55	V	$I_F = 1000 \text{mA}$
3539	$ m V_F$	3.55		3.95		

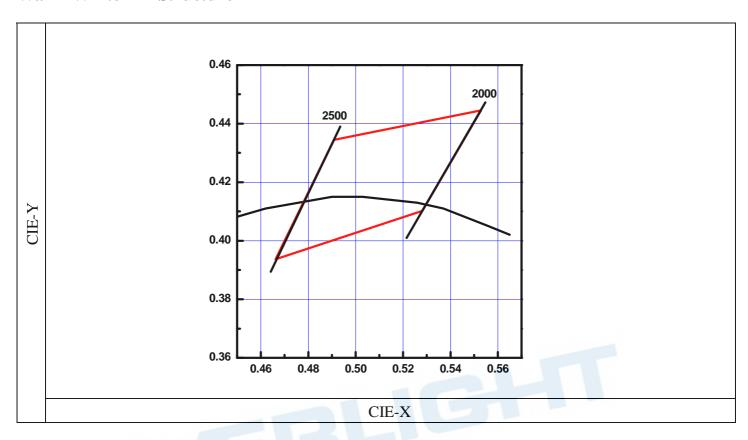
Luminous Flux Binning

Bin	Symbol	Min.	Тур.	Max.	Unit	Condition
J5	Iv	180		200		
J6	Iv	200		250	lm	$I_F = 1000 \text{mA}$
J7	Iv	250		300	_	

- 1. Luminous Flux, illuminance measurement tolerance : $\pm 10\%$
- **2.** Forward voltage measurement tolerance : ± 0.1 V
- **3.** Electric and optical data is tested at 50 ms pulse condition.
- **4.** Temperature of solder pad : 25° C



Warm White Bin Structure

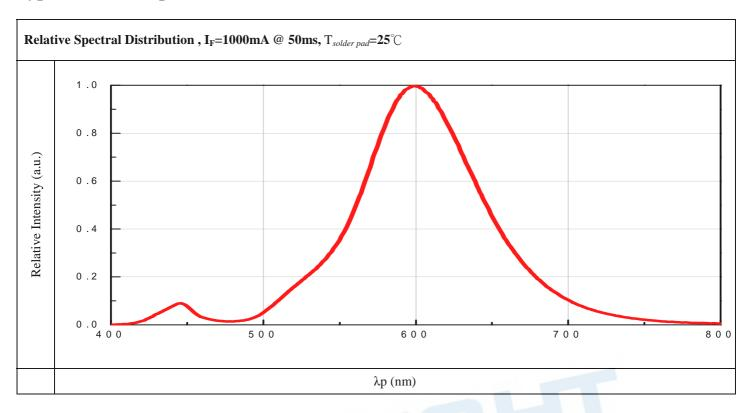


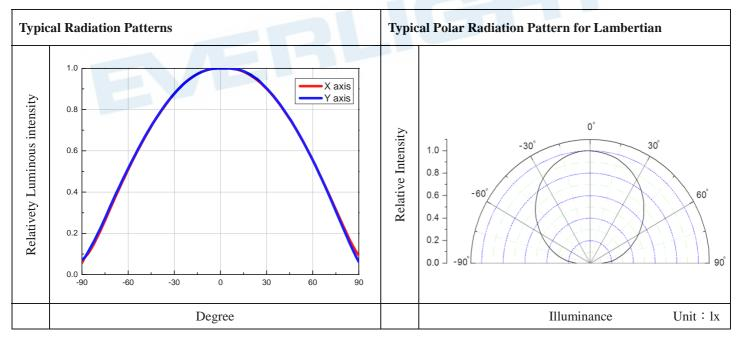
Bin	EV	CIE-X	CIE-Y	Reference Range
2025		0.4909 0.5529 0.5281 0.4662	0.4345 0.4445 0.4102 0.3937	2000~2500 K

- 1. Color coordinates measurement allowance : ± 0.01
- 2. Color bins are defined at $I_F=1000$ mA operation.



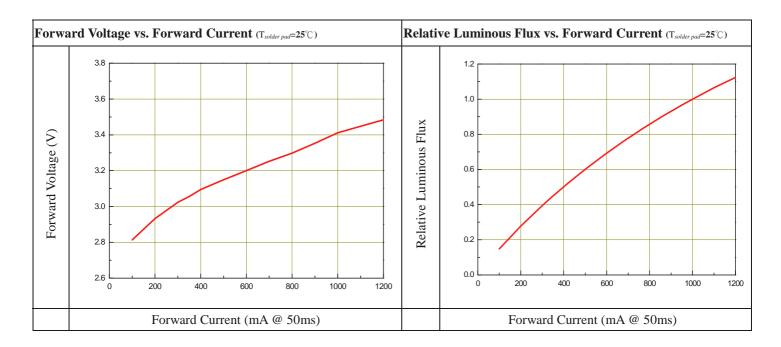
Typical Electro-Optical Characteristics Curves

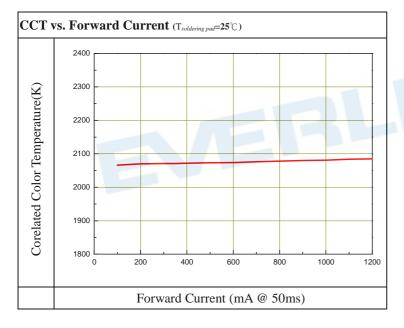




- 1. $2\theta_{1/2}$ is the off axis from lamp centerline where the luminous intensity is 1/2 of the peak value.
- 2. View angle tolerance is $\pm 5^{\circ}$





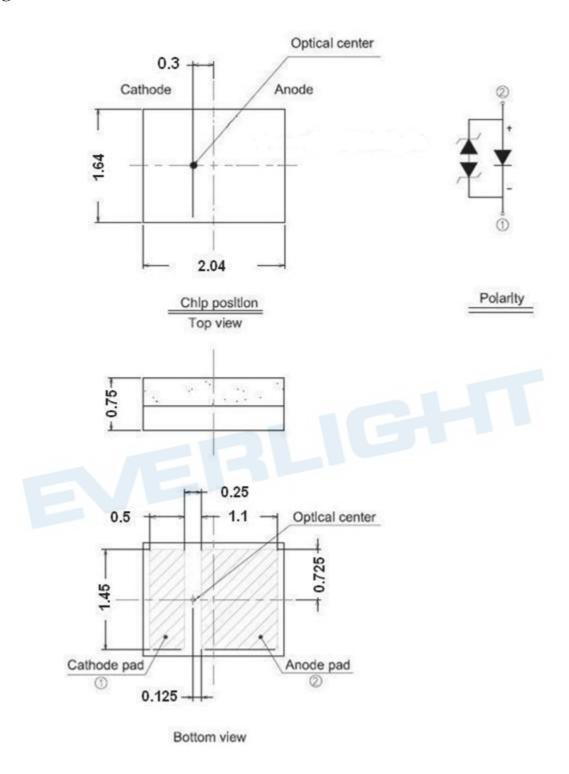


Notes:

1. All correlation data is tested under superior thermal management with 1 x 1 cm² MCPCB.



Package Dimension




- 1. Dimensions are in millimeters.
- 2. Tolerances unless mentioned are ± 0.1 mm.



Moisture Resistant Packing Materials

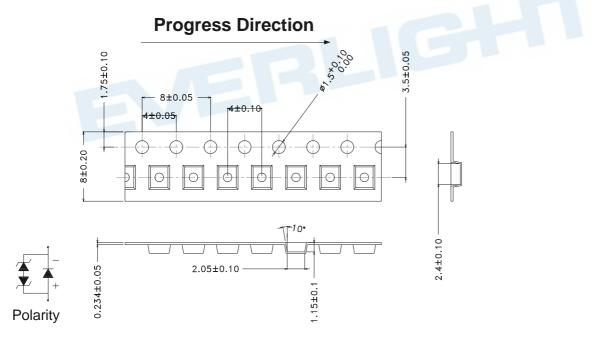
Product Labeling



- CPN:Customer's Product Number
- P/N:Everlight Product Number
- · LOT NO:Lot Number
- · QTY:Packing Quantity
- CAT:Luminous Flux (Brightness) Bin
- HUE:Color Bin
- REF:Forward Voltage Bin
- REFERENCE:Reference
- · MSL-X:MSL Level

Carrier Tape Dimensions: Loaded Quantity 2000 pcs Per Reel

(Minimum Package Quantity: 1000 PCS)

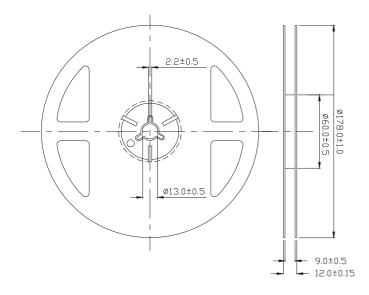


Notes:

1. Dimensions are in millimeters.



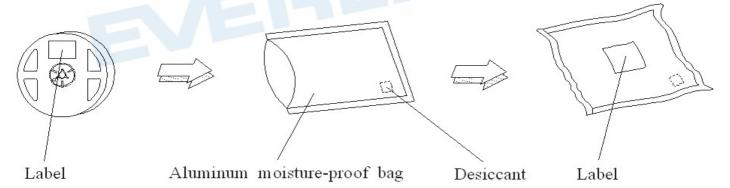
Emitter Reel Dimensions



Notes:

1. Dimensions are in millimeters.

Moisture Resistant Packing Process





Reflow Soldering Characteristics

Soldering and Handling

1. Over-current-proof

Though CHIN series has conducted ESD protection mechanism, customers must not use the device in reverse and should apply resistors for extra protection. Otherwise, slight voltage shift may cause enormous current shift and burn out failure would happen.

2. Storage

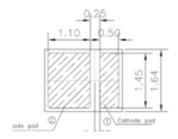
- 2.1 Do not open the moisture proof bag before the products are ready to use.
- 2.2 Before opening the package, the LEDs should be stored at temperature less than 30°C and relative humidity less than 90%
- 2.3 After opening the package, the LEDs should be stored at temperature less than 30°C and relative humidity less than 85%
- 2.4 If the moisture absorbent material (silicone gel) has faded away or the LEDs have exceeded the storage time, baking treatment should be implemented based on the following conditions: Pre-curing at 60±5°C for 24 hours.

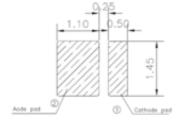
3. Thermal Management

- 3.1 For maintaining the high flux output and achieving reliability, CHIN series LEDs should be mounted on a metal core printed circuit board (MCPCB), with proper thermal connection to dissipate approximately 1W to 5W of thermal energy under normal operation.
- 3.2 Sufficient thermal management must be conducted, or the die junction temperature will be over the limit under large electronic driving and LEDs lifetime will decrease critically.
- 3.3 When operating, the solder pad temperature (or the board temperature nearby the LED) must controlled under 70° C.

4. Soldering Condition

4.1 Soldering Pad



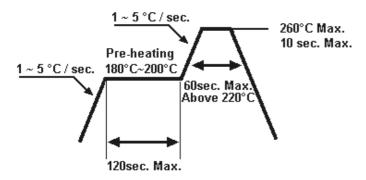


Component bottom view

Recommended soldering pattern layout



- 4.2 For Reflow Process
 - 4.2.1 Lead reflow soldering temperature profile



- 4.2.2 Reflow soldering should not be done more than two times.
- 4.2.3 While soldering, do not put stress on the LEDs during heating.
- 4.2.4 After soldering, do not warp the circuit board.





DISCLAIMER

- 1. EVERLIGHT reserves the right(s) on the adjustment of product material mix for the specification.
- 2. The product meets EVERLIGHT published specification for a period of twelve (12) months from date of shipment.
- 3. The graphs shown in this datasheet are representing typical data only and do not show guaranteed values.
- 4. When using this product, please observe the absolute maximum ratings and the instructions for using outlined in these specification sheets. EVERLIGHT assumes no responsibility for any damage resulting from the use of the product which does not comply with the absolute maximum ratings and the instructions included in these specification sheets.
- 5. These specification sheets include materials protected under copyright of EVERLIGHT. Reproduction in any form is prohibited without obtaining EVERLIGHT's prior consent.
- 6. This product is not intended to be used for military, aircraft, automotive, medical, life sustaining or life saving applications or any other application which can result in human injury or death. Please contact authorized Everlight sales agent for special application request.

