

TAI-SAW TECHNOLOGY CO., LTD. No. 3, Industrial 2nd Rd., Ping-Chen Industrial District,

Taoyuan, 324, Taiwan, R.O.C. TEL: 886-3-4690038 FAX: 886-3-4697532 E-mail: tstsales@mail.taisaw.com Web: www.taisaw.com

Product Specifications Approval Sheet

Product Description: SAW Filter 1234.4 MHz SMD 3.8×3.8 mm (BW=45 MHz)

TST Part No.: TA2389A

Customer Part No.:

Customer signature ree	quired		
Company:			-
Division:			_
Approved by :			-
Date:			
Checked by:	David Chang	Dark	
Approved by:	Andy Yu	Andy In	
Date:	2018/05/31		

- 1. Customer signed back is required before TST can proceed with sample build and receive orders.
- 2. Orders received without customer signed back will be regarded as agreement on the specifications.
- 3. Any specifications changes must be approved upon by both parties and a new revision of specifications shall be released to reflect the changes.

TAI-SAW TECHNOLOGY CO., LTD.

TST DCC Release document



TAI-SAW TECHNOLOGY CO., LTD. No. 3, Industrial 2nd Rd., Ping-Chen Industrial District,

No. 3, Industrial 2nd Rd., Ping-Chen Industrial District, Taoyuan, 324, Taiwan, R.O.C. TEL: 886-3-4690038 FAX: 886-3-4697532 E-mail: <u>tstsales@mail.taisaw.com</u> Web: <u>www.taisaw.com</u>

SAW Filter 1234.4 MHz

MODEL NO .: TA2389A

A. MAXIMUM RATING:

- 1. Input Power Level: 10 dBm
- 2. DC Voltage : 3 V
- 3. Operating Temperature: -40 ℃ to +85 ℃
- 4. Storage Temperature: -40 ℃ to +85 ℃
- 5. Moisture Sensitivity Level: Level 1 (MSL1)



Lead-free soldering

REV. NO.:1

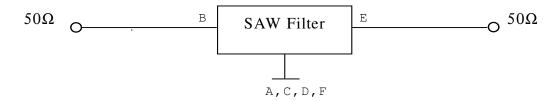
Electrostatic Sensitive Device (ESD)

B. ELECTRICAL CHARACTERISTICS:

Item	Unit	Min.	Тур.	Max.					
Center frequency Fc	MHz	-	1234.4	-					
Insertion loss (1211.9~1256.9 MHz) IL	dB	-	3.1	4.8					
Amplitude Ripple (1211.9~1256.9 MHz)	dB	-	1.2	2.8					
Group delay ripple (1211.9~1256.9 MHz)	ns	-	20	120					
Attenuation (Reference level from 0 dB)									
10 ~ 1088 MHz	dB	40	57	-					
1088 ~ 1178 MHz	dB	25	46	-					
1297 ~ 1387 MHz	dB	25	38	-					
1387 ~ 2000 MHz	dB	35	48	-					
2000 ~ 3000 MHz	dB	17	27	-					
Temperature coefficient of frequency	ppm/k	-	-36	-					

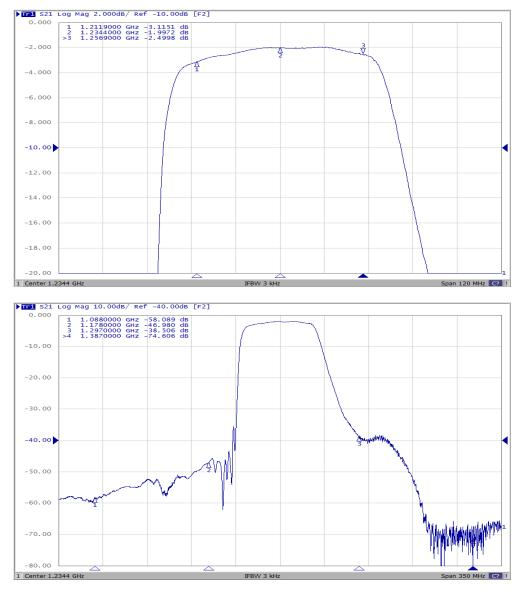
C. MEASUREMENT CIRCUIT:

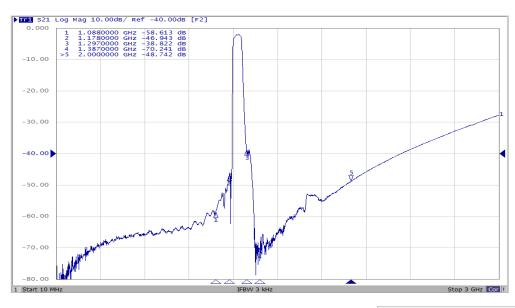
HP Network analyzer



TST DCC Release document

D. Frequency Characteristics:



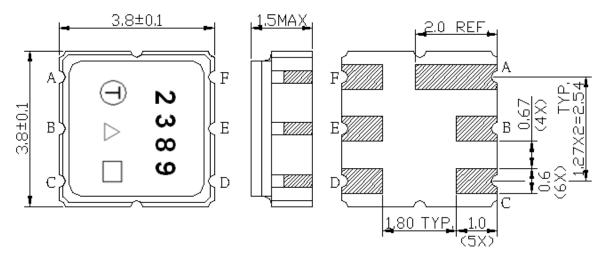


TAI-SAW TECHNOLOGY CO., LTD.

Release document

TST DCC

E. OUTLINE DRAWING:



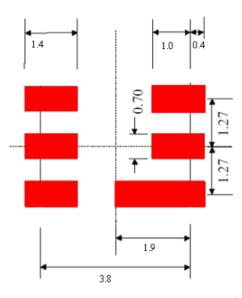
Product Year Code

Year	2013	2014	2011 2015 2019	2016
Product Code	А	а	А	а

Date Code Table:

WK01	WK02	WK03	WK04	WK05	WK06	WK07	WK08	WK09	WK10	WK11	WK12	WK13
А	В	С	D	E	F	G	Н	I.	J	K	L	M
WK14	WK15	WK16	WK17	WK18	WK19	WK20	WK21	WK22	WK23	WK24	WK25	WK26
N	0	Р	Q	R	S	Т	U	V	W	Х	Y	Z
WK27	WK28	WK29	WK30	WK31	WK32	WK33	WK34	WK35	WK36	WK37	WK38	WK39
а	b	С	d	е	f	g	h	i	j	k	l.	m
WK40	WK41	WK42	WK43	WK44	WK45	WK46	WK47	WK48	WK49	WK50	WK51	WK52
n	0	р	q	r	S	t	ü	V	W	Х	ý.	Z

F. PCB Footprint:



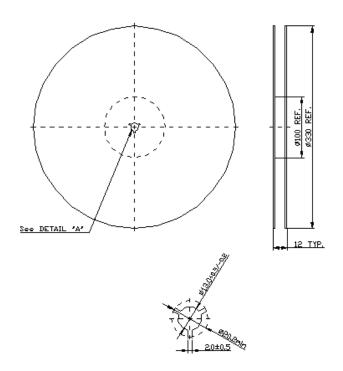
TAI-SAW TECHNOLOGY CO., LTD.

TST DCC Release document

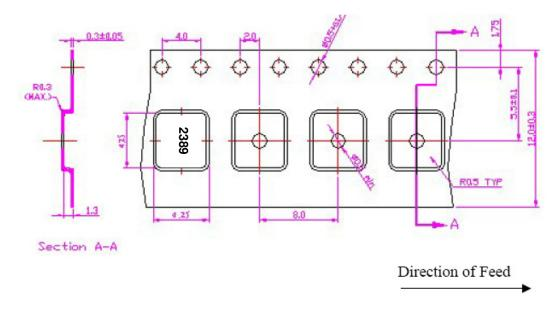
G. PACKING: (Ref. WI-75M03)

1. REEL DIMENSION

(Please refer to FR-75D10 for packing quantity)



2. TAPE DIMENSION



H. RECOMMENDED REFLOW PROFILE:

1. Preheating shall be fixed at $150 \sim 180^{\circ}$ C for $60 \sim 90$ seconds.

2. Ascending time to preheating temperature 150° C shall be 30 seconds min.

3. Heating shall be fixed at 220 $^\circ\!\mathrm{C}$ for 50~80 seconds and at 260 $^\circ\!\mathrm{C}$ +0/-5 $^\circ\!\mathrm{C}$ peak (20~40sec).

4. Time: 2 times.

