BWPM Series



Features

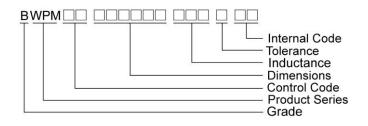
- RoHS Compliant and Halogen Free
- Ceramic body and wire wound construction provide high Q and SRFs
- Higher Q and lower DCR than other inductors
- Exceptional current handling capability
- PM series is for high power and high frequency application

Due to accurate wire winding technology, these chip inductors are designed for filtering, impedance matching, resonance and choke circuits for RF designer. Both standard series custom designs are available.

Applications

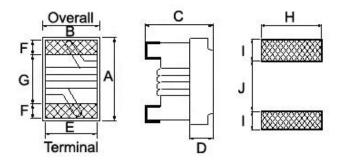
- Wireless embedded portable devices
- GPS receiver
- Base Station
- Repeater
- Set Top Box
- Cable / IP Modem
- Security system and other RF modules

Product Identification



Shape and Dimensions / Recommended Pattern

BWPM00161108



Dimensions

	Α	В	С	D	E	F	G	н	I	J
BWPM00161108	1.6 ^{+0.2} -0.1	1.12 ± 0.1	0.82 ^{+0.2} -0.1	0.30	0.95	0.30	0.70	1.02	0.64	0.64



Electrical Characteristics

Part Number	Inductance (nH)	Tolerance (±%)	Test Frequency (MHz)	Q Min	Test Frequency (MHz)	SRF (GHz) Min	RDC (Ω) Max	Irms (mA) Max	Color
BWPM001611082N2_00	2.2	±0.5nH	100	25	250	18	0.018	1400	Black
BWPM001611083N9_00	3.9	±0.2nH/±0.5nH	100	38	250	11	0.032	1000	Brown
BWPM001611085N6_00	5.6	±0.5nH	100	38	250	10	0.045	900	Red
BWPM001611086N8_00	6.8	±0.2nH/±0.5nH	100	38	250	7	0.045	900	Orange
BWPM001611088N2_00	8.2	±0.5nH	100	38	250	7	0.058	800	Yellow
BWPM0016110810N_00	10	5/2	100	38	250	5	0.058	800	Green
BWPM0016110812N_00	12	5/2	100	38	250	5	0.071	750	Blue
BWPM0016110815N_00	15	5	100	42	250	4.5	0.085	700	Violet
BWPM0016110818N_00	18	5/2	100	42	250	3.5	0.085	700	Brown
BWPM0016110822N_00	22	5/2	100	42	250	3.3	0.099	640	White
BWPM0016110827N_00	27	5/2	100	42	250	2.8	0.116	590	Black
BWPM0016110833N_00	33	5	100	42	250	2.5	0.132	550	Brown

Note: When ordering, please specify tolerance code. Tolerance : C=±0.2nH , D=±0.5nH , G=±2% , J=±5% (C=10, C=10, C=10,

Operating temperature range - 40°C ~ 125°C(Including self - temperature rise)

• Irms for a 15 $^\circ\!\mathrm{C}$ temperature rise from 25 $^\circ\!\mathrm{C}$ ambient with current

Measure Equipment :

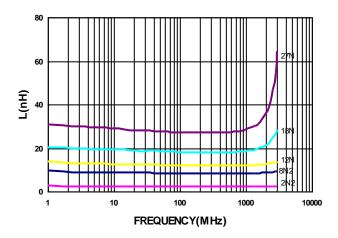
L & Q : Agilent E4991A+Agilent HP16197A

SRF : Agilent HP8753D

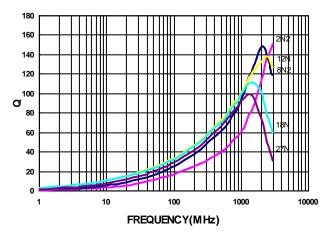
RDC : Chroma 16502

Irms : HP4284A+HP42841A/HP4285A+HP42841A

Typical L vs. Frequency



Typical **Q** vs. Frequency



Please be sure to request approval specifications that provide further details of the products. Kindly note that the content of these specifications are subject to change or may be discontinued without prior notice. This product may not be designed/used in medical or high risk applications without Chilisin approval. Please contact our sales department before ordering.

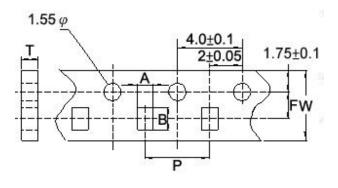


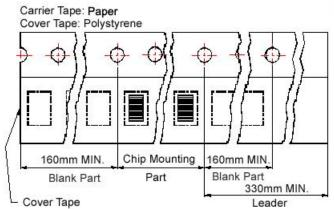
SMD Wire Wound Ceramic Chip Inductors - BWPM Series

Packaging Specifications

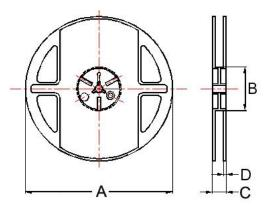
Tape Dimensions

Tape Material





Reel Dimensions



Dimensions in mm

ТҮРЕ	Tape Dimensions						Reel Dimensions				Quantity
	Α	В	т	w	Р	F	Α	В	С	D	PCS / Reel
BWPM00161108	1.25	1.90	1.05	8	4	3.5	178	60	12	1.5	4000

