F98-AS1 Series

Fused Face-Down, High CV





FEATURES

- · Compliant to the RoHS3 directive 2015/863/EU
- SMD Face Down Design
- · Small and Low Profile
- 100% Surge Current Tested

LEAD-FREE LEAD-FREE COMPATIBLE COMPONENT



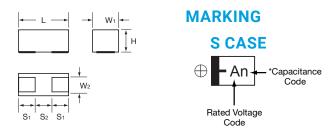
APPLICATIONS

- Smartphone
- Mobile Phone
- · Wireless Module
- Hearing Aid

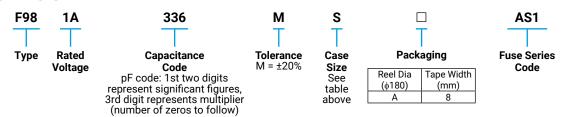
CASE DIMENSIONS:

millimeters (inches)

Code	EIA Code	EIA Metric	L	W ₁	W ₂	Н	S ₁	S ₂
s	0805	2012-09	2.00 ^{+0.20} _{-0.10} (0.079 ^{+0.008} _{-0.004})	0.85 ^{+0.20} _{-0.10} (0.033 ^{+0.008} _{-0.004})	1.25±0.10 (0.049±0.004)	0.80±0.10 (0.031±0.004)	0.50±0.10 (0.020±0.004)	1.00±0.10 (0.039±0.004)



HOW TO ORDER



TECHNICAL SPECIFICATIONS

Category Temperature Range:	-55 to +125°C					
Rated Temperature:	+85°C					
Capacitance Tolerance:	±20% at 120Hz					
Dissipation Factor:	Refer to next page					
ESR 100kHz:	Refer to next page					
Leakage Current:	Refer to next page Provided that: After 5 minute's application of rated voltage, leakage current at 85°C 10 times or less than 20°C specified value.					
	After 5 minute's application of rated voltage, leakage current at 125°C 12.5 times or less than 20°C specified value.					
Termination Finish:	Gold Plating (standard)					

F98-AS1 Series

Fused Face-Down, High CV



CAPACITANCE AND RATED VOLTAGE RANGE (LETTER DENOTES CASE SIZE)

Capacitance			*0a= 0ada				
μF	Code	10V (1A)	16V (1C)	20V (1D)	25V (1E)	35 (1V)	*Cap Code
1.0	105					S	Α
2.2	225						J
4.7	475						S
10	106		S				a
22	226	S					J
33	336	S					n
47	476	S					S

Released ratings

Please contact to your local AVX sales office when these series are being designed in your application.

RATINGS & PART NUMBER REFERENCE

AVX	Case	Capacitance	Rated	DCL	DF	ESR	100kHz RMS Current (mA)			*1	
Part No.	Size	(μF)	Voltage (V)	(μ A)	@ 120Hz (%)	@ 100kHz (Ω)	25°C	85°C	125°C	ΔC/C (%)	MSL
	10 Volt										
F981A226MSAAS1	S	22	10	2.2	20	4.5	100	90	40	±20	3
F981A336MSAAS1	S	33	10	3.3	30	6.5	83	75	33	±30	3
F981A476MSAAS1	S	47	10	9.4	35	5.5	90	81	36	±30	3
16 Volt											
F981C106MSAAS1	S	10	16	1.6	18	4.5	100	90	40	±20	3
35 Volt											
F981V105MSAAS1	S	1	35	0.7	20	8.5	73	65	29	±30	3

^{*2:} Leakage Current

Moisture Sensitivity Level (MSL) is defined according to J-STD-020.

QUALIFICATION TABLE

TEST	F98-AS1 series (Temperature range -55°C to +125°C)							
IESI	Condition							
Damp Heat (Steady State)	At 40°C, 90 to 95% R.H., 500 hours (No voltage applied) Capacitance Change							
Temperature Cycles	-55°C / +125°C, 30 minutes each, 5 cycles Capacitance Change							
Resistance to Soldering Heat	10 seconds reflow at 260°C, 5 seconds immersion at 260°C. Capacitance Change							
Surge	After application of surge in series with a $1k\Omega$ resistor at the rate of 30 seconds ON, 30 seconds OFF, for 1000 successive test cycles at 85° C, capacitors shall meet the characteristic requirements in the table above. Capacitance Change							
Endurance	After 1000 hours' application of rated voltage in series with a 3Ω resistor at 85°C, capacitors shall meet the characteristic requirements in the table above. Capacitance Change							
Shear Test	After applying the pressure load of 5N for 10±1 seconds horizontally to the center of capacitor side bodywhich has no electrode and has been soldered beforehand on a substrate, there shall be found neither exfoliation nor its sign at the terminal electrode.							
Terminal Strength	Keeping a capacitor surface-mounted on a substrate upside down and supporting the substrate at both of the opposite bottom points 45mm apart from the center of capacitor, the pressure strength is applied with a specified jig at the center of substrate so that the substrate may bend by 1mm as illustrated. Then, there shall be found no remarkable abnormality on the capacitor terminals.							
Fuse Activation	5 seconds max. with 2A min. applied current							

NOTICE: DESIGN, SPECIFICATIONS ARE SUBJECT TO CHANGE WITHOUT NOTICE.

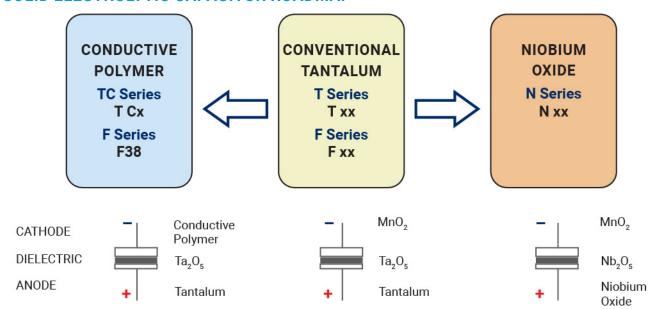


After 5 minute's application of rated voltage, leakage current at 20°C.

Fused Face-Down, High CV



AVX SOLID ELECTROLYTIC CAPACITOR ROADMAP



FIVE CAPACITOR CONSTRUCTION STYLES



SERIES LINE UP: CONVENTIONAL SMD MnO,

